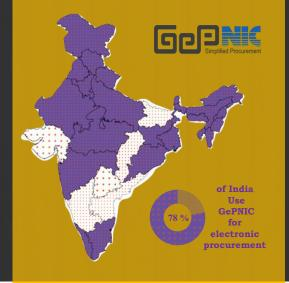


# NEWSLETTER October 2019



### Cumulative information of GePNJC over the years :

# Tenders 51 Lakh Lakh Crores # Value of Tenders ₹ 72.28 Lakh	# Bidders 3.5 Lakh	# Dept Users 3.02 Lakh
--	--------------------------	---------------------------------

#### Guidelines regarding Debarment (Please refer GFR 2017, Rule 151)

 (i) A bidder shall be debarred if he has been convicted of an offence—

(a) under the Prevention of Corruption Act, 1988; or
(b) the Indian Penal Code or any other law for the time being in force, for causing any loss of life or property or causing a threat to public health as part of execution of a public procurement contract.

(ii) A bidder debarred under subsection (i) or any successor of the bidder shall not be eligible to participate in a procurement process of any procuring entity for a period not exceeding three years commencing from the date of debarment

Centralized 24 X 7 Telephonic Help Desk & eMail Support

0120-4200462 / 0120-4001002 / +91 8826246593 support-eproc@nic·in, cppp-nic@nic·in

**Central Public Procurement Portal (CPPP)** of Government of India is operational since 2012. It hosts the Government eProcurement System (GePNIC) developed by National Informatics Centre in close coordination with Department of Expenditure, Ministry of Finance. CPPP provides a single point access to all the tendering information on various procurements made across the country.

It facilitates :

- **ePublishing** Publishing of tender enquiries, corrigendum & award of contract details.
- XML Facilitates publishing of tender comprehensive information of other eProcurement system
- eProcurement facilitated through GePNIC© implemented in 500+ Central Government Ministries/
  Departments and Public Sector Units, it is also being rolled out across India in 28 State Government /UTs.

Procurement Policy Division, Department of Expenditure, Ministry of Finance, North Block New Delhi

cppp-doe@nic∙in

### Joined this month :-

- Rajiv Gandhi National Aviation University Ministry of Civil Aviation
- Water Resource Department World Bank Tenders Government of Chhattisgarh
- Andaman Lakshadweep Harbor Works Ministry of Shipping
- IIT BHUBANESWAR Ministry of Human Resource Development
- GAETEC Ministry of Defense

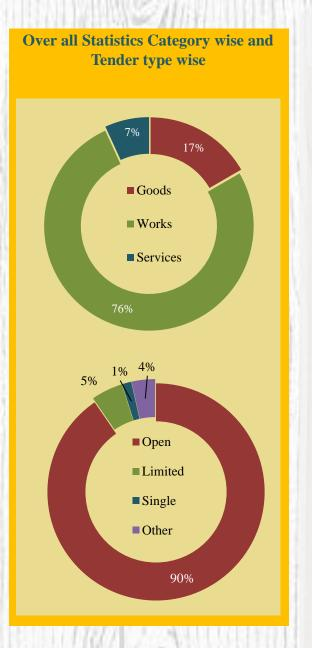
# Highlight of the Month

5th e-Government Procurement Conference of the Asia Pacific Public Electronic Procurement Network was held at ADB Headquarters, Manila, Philippines on 1-2 October 2019. The focus of the conference was on Emerging Electronic Government Procurement (e-GP) Technologies and Innovation, and Regional Trends and Country Systems Experiences.

Asian Development Bank (ADB) invited NIC to share their experience on the widespread implementation of Government eProcurement and deliver a lecture on 'Integrating Installations in a National System: The GePNIC Experience'.

As GePNIC system has wide spread implementation across the county, the participants were very keen to discuss and learn from NIC's success as well as the challenges faced in this area, specifically those countries that are trying to similarly integrate eGP sub-systems.





helpfu

### Glimpse of Major Workshop During this Month

- •Half day session on Public Procurement (Advanced) e-Reverse Auction at National Institute of Financial Management, Faridabad.
- •Two Half day special training on eProcurement for Finance and Administration Department of SIFPSA, Lucknow at NIFM Faridabad.
- •Half Day Session on "e-Procurement" at Indian Institute of Public Administration for Scientists and Technologists.
- •One day special training on eProcurement at NIFM Faridabad for Officials of Indian Air force.
- Two half day and one full day session on eProcurement at Institute of Secretariat Training and Management
- •One day training on eAuction to the officials of MT Police Department.
- •As part of MDP, "Training on Public Procurement" organised by DoE, Min of Finance at National Institute of Financial Management, Faridabad, one training was conducted during the month of October 2019.

A Bidder Debarment module has been developed using which GePNIC users can publish the debarred details on CPP Portal

Department User can debar the bidder from his account by 'Debar User' option available.

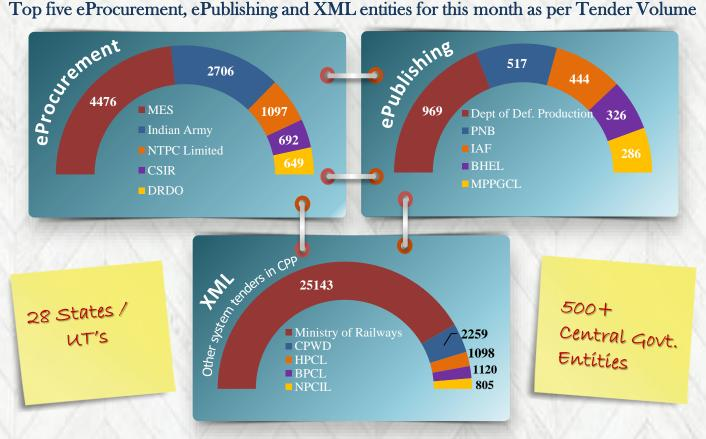
Bidder can be debarred either by his Login ID registered on the portal or by Bidder's PAN Number by selecting the required criteria i.e. Against Portal , Tender Category, Product Category or Organisation.

For any assistance or clarification, concerned organisation may contact <a href="mailto:cppp-nic@nic.in">cppp-nic@nic.in</a> "

#### Monthly Statistics and Support / Assistance (eprocure.gov.in)

# SMS Sent # Mails Sent # PMU Mail	15,56,432 23,83,656 1,600	Daily Web Learning (eprocure.gov.in)	Mon – Fri (2.30- 4.30 PM	
<ul><li># PMO Main</li><li># Tender</li><li># Value of Tenders</li><li>Award of Contract</li></ul>	96,473 ₹ 97,763.27 Cr.	Centralized 24 X 7 Telephonic Help Desk & eMail Support	http://webcon.nic.in/ 0120-4200462 0120-4001002 0120-4001005	
(AoC) No. of Payments done through online	27,139 95,112	# Calls attended by	support-eproc@nic.in	
Value of payment done through online # Visitors this month	₹ 587.07 Cr. 23,83,656	helpdesk # Mails handled by	39,300 4,163	
# Department Users up to the month	3,02,076	helpdesk MDP by Min of Finance	At National Institute of Financial	
# Bidders/ Contractors up to the month	3,50,000		Management, Faridabad (NIFM).	

#### Top five eProcurement, ePublishing and XML entities for this month as per Tender Volume



## MAJOR USERS

AAICLAS, Hindustan Copper Limited, Talcher Fertilizers Limited. Telecommunications Consultants India Limited. Damodar Valley Corporation, Ircon International, DDA. RCFL. BSNL, NTPC Limited, AAI, NHPC Limited, EIL, NALCO, Numaligarh Refinery, NHAI, FACL, REIL, THDC, DMRC, NHDC Ltd. HSCL, MTNL, Chennai Port Trust, Mumbai Port Trust, STC, NHIDC, BCPL, ALIMCO, Bridge and Roof, ITDC, POSOCO, PDIL, IOCL, CMRL, GSL, HSL, MIDHANI, BEL, Vizag Port Trust.

ICMR, CWC, Labour Bureau, National Pension System Trust, EPFO, ESIC, AIIMS - New Delhi, Jodhpur, Raipur, Nagpur, Rishikesh, IIT- Delhi, Indore, Kanpur, Mandi, BHU Varanasi, Ropar IIM – Ahmedabad, Indore, Lucknow, IISER - Kolkata, Mohali, Pune, NIT - Calicut, Durgapur, Hamirpur, IWAI, National Council of Science Museums, JNU, JNPT, Film and Television Institute of India, IIEST Shibpur, VMMC and Safdarjung Hospital, Jamia Millia Islamia, National Institute of Ocean Technology, IGNOU, MES, FCI, DRDO, Department of Posts, ASI, Assam Rifles, BRO, BSF, Dir. Gen. Defence Estates(HQ),  $\Gamma$  RE, Indian Army, Indian Air Force, Indian Navy, ITBP, CISF, NDRF, Delhi Police, Indian Coast Guard, NSG, SSB, Ministry of Road Transport and Highways, CRPF, Department of Revenue, IDS, DeitY, Ministry of Shipping, GSI, Development Commissioner(MSME) Directorate General Health Services - MHFW, Madras Fertilizers, ITPO, DMS.

Government of India Central Public Procurement Portal









#### NIC eProcurement (GePNIC) Tender Statistics for the Month of October - 2019

	Current Financial Year - 2019-20					Financial Year							
SI. N	State/Organization	During the Month (October 2019) Previous Month (September 2019)			Up to the month 2019		2007-08 onwards to 2018-19		Cumulative Tenders		Bid Awards 2019-20 Up to the Month		
0.		No.	Value (Rs. in crores)	No.	Value (Rs. in crores)	No.	Value (Rs. in crores)	No.	Value (Rs. in crores)	No.	Value (Rs. in crores)	No.	Contract Value (Rs. in crores)
1	Central Public Procurement Portal	18328	41883.56	18613	144305.97	121416	346454.27	731115	2705944.20	852531	3052398.47	26770	700408.86
	STATES												
1	Uttar Pradesh	16382	6454.94	14175	9160.83	79919	59793.34	466455	663428.37	546374	723221.71	7736	2783.81
2	Kerala	16289	3550.44	9310	2348.15	55167	17045.71	352356	129017.51	407523	146063.22	21627	9771.27
3	Madhya Pradesh	6455	5680.32	7345	7563.52	37349	57260.11	27946	36267.76	65295	93527.87	11376	10845.48
4	West Bengal	5870	1698.21	10793	3073.73	44946	18294.69	387125	233478.46	432071	251773.15	16958	10867.45
5	Rajasthan	5675	7314.86	7805	4527.29	39617	36332.10	241351	518459.28	280968	554791.37	1006	2058.44
6	Jammu & Kashmir	4279	1248.63	4014	1131.25	23592	7856.13	126712	74265.59	150304	82121.72	132	40.81
7	Punjab PWD	3781	1506.95	3327	1466.62	18060	6260.29	53032	42775.12	71092	49035.41	6639	2705.48
8	Tamil Nadu	3082	3463.78	3765	5199.84	17562	18408.96	142607	103263.70	160169	121672.67	1244	1077.21
9	NCT of Delhi	2790	1906.37	2801	2164.83	15424	9723.88	205908	91108.31	221332	100832.19	291	132.60
10	Jharkhand	1515	4339.45	1373	3638.84	7984	22909.40	45336	229151.07	53320	252060.47	242	5968.89
11	Odisha	1342	1271.46	1405	932.37	7440	5799.80	278567	242675.91	286007	248475.71	5864	4369.82
12	Haryana	1019	1024.17	7947	17085.20	35141	35263.33	107296	47386.67	142437	82650.00	2149	834.42
13	Maharashtra	973	1624.83	28881	29936.89	111176	82964.41	729033	422092.06	840209	505056.48	50037	31983.78
14	Chandigarh UT	729	204.36	619	635.00	3948	2256.65	58725	14040.61	62673	16297.27	47	32.71
15	Himachal Pradesh	651	622.32	868	499.15	4995	3680.48	38266	21146.13	43261	24826.61	4165	2483.08
16	Tripura	447	323.58	352	325.99	2066	1906.23	3666	6144.12	5732	8050.35	1124	906.35
17	Uttarakhand	343	879.01	516	1099.21	3532	5386.00	19592	51169.47	23124	56555.47	326	1048.53
18	Assam	309	1666.64	356	2169.61	2044	8468.37	18870	47734.39	20914	56202.76	1379	3784.57
19	Dadra and Nagar Haveli	56	33.25	25	23.00	318	349.88	3848	5876.04	4166	6225.93	87	62.03
	Nagaland	50	103.68	15	548.33	81	663.77	141	629.31	222	1293.08	6	9.36
	Puducherry	42	7.10	70	46.92	382	180.98	4545	2202.77	4927	2383.75	100	53.99
22	Lakshadweep	42	11.94	39	7.35	172	64.19	665	205.31	837	269.49	0	0.00
23	Daman and Diu	25	4.09	49	86.39	264	329.38	287	650.36	551	979.74	50	9.90
24	Manipur	18	157.15	11	189.04	57	855.25	744	10765.22	801	11620.47	7	10.61
	Arunachal Pradesh	5	68.25	5	82.18	33	414.40		2990.35	199	3404.75	6	83.56
	Meghalaya	5	0.00	3	18.41	67	270.56		4118.40	476	4388.96	4	6.96
	Sikkim	0	0.00	1	6.43	12	88.83	389	2892.22	401	2981.05	6	73.23
28	Mizoram	0	0.00	0	0.00	10		180	1046.44	190		0	0.00
	Total	72174	45165.76	105870	93966.35	511358	402836.98	3314217	3004980.98	3825575	3407817.96	132608	92004.34
	OTHERS												
	Coal India Limited	2932	5362.51	2675	3152.64		32566.55		178612.42				20103.26
	Indian Oil Corp Ltd	1484	2109.70	1509	1944.50				153217.60		170185.13	7722	30636.47
3	PMGSY	1240	3071.48	935	3504.64	6859	21374.65	136163	358503.38	143022	379878.03	921	4545.97
	Defence PSU - Goa Shipyard Limited,												
	Hindustan Shipyard												
	Limited,												
4	Mishra Dhatu Nigam	279	170.26	253	36.04	2387	1218.24	12951	5466.83	15338	6685.07	83	430.50
1.	Limited, Mazagon Dock Limited,		170.20		50.01	2507	1210.21	12/01	5100.05	15550	0005.07		150.50
	Bharat Electronics Limited,												
	Garden Reach Ship												
	Builders and Engineers												
5	Chennai Petroleum Corp Ltd	36	0.00	64	0.00	764	0.00	5939	13.93	6703	13.93	87	104.85
	TOTAL	96473	<b>9</b> 77 <b>63.2</b> 7	129919	246910.14	673837	821418.22	4452083	6406739.33	5125920	7228157.55	180635	848234.26