

# CPPP NEWSLETTER

### February 2020

**Central Public Procurement Portal (CPPP)** of Government of India is operational since 2012. It hosts the Government eProcurement System (GePNIC) developed by National Informatics Centre in close coordination with Department of Expenditure, Ministry of Finance. CPPP provides a single point access to all the tendering information on various procurements made across the country.

#### It facilitates:

- **ePublishing** Publishing of tender enquiries, corrigendum & award of contract details.
- XML Facilitates publishing of tender comprehensive information of other eProcurement system
- **eProcurement** facilitated through GePNIC<sup>©</sup> implemented in 550+ Central Government Ministries/ Departments and Public Sector Units, it is also being rolled out across India in 28 State Government /UTs.

Guidelines regarding Transparency, competition, fairness and elimination of arbitrariness in the procurement process

(Please refer GFR 2017, Rule 173 xix)

Rejection of all Bids is justified when

- a. Affective competition is lacking.
- b. All Bids and Proposals are not substantially responsive to the requirements of the Procurement Documents.
- c. The Bids'/Proposals' prices are substantially higher that the updated cost estimate or available budget.
- d. None of the technical Proposals meets the minimum technical qualifying score.



## Highlights of the Month

Andaman and Nicobar government has decided to joined NIC eProcurement portal for all its tendering requirements from Feb 2020 onwards.



http://eprocure.andaman.gov.in

DG(NIC) was invited to address participants in Global Procurement Summit 2020. She "eProcurement, espoke on Reverse Auction, AI, Big Data, IoT and Robotics". Event was organized by India A11 Management Association (AIMA) along with World Bank and Government of India.





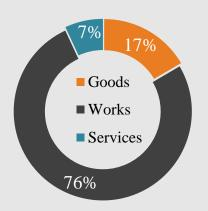


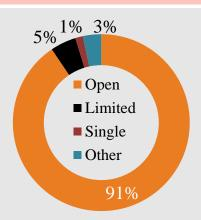


Director, Policy Procurement Division, Ministry of Finance delivered a talk on "India eProcurement Past, Present and the Future from Policy Perspectives" in workshop on Future of e-procurement in India Organised by World Bank

#### Joined This Month

- · Department of Fisheries Ministry of Fisheries, Animal Husbandry & Dairying
- Water Resource Department Goa World Bank Tenders Government of Goa
- · National Financial Reporting Authority Ministry of Corporate Affairs
- ONGC Mangalore Petrochemicals Limited Ministry of Petroleum and Natural Gas
- · Defence Institute of Advanced Technology Ministry of Defence





Over all Statistics Category wise and Tender type wise

#### Glimpse of Major Workshop **During this Month**

A talk was delivered on "Do we have the systems to take us to the future?" in workshop Future of e-procurement in India Organised by World Bank

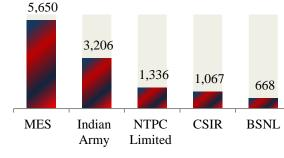
Half day session on Tender Cum Auction for National Highways Authority of India -Ministry of Road Transport and Highways.

Two day eProcurement training for Ram Manohar Lohia (RML) Hospital- Ministry of Health and Family Welfare at New Delhi and Andaman Lakshadweep Harbour Works -Ministry of Shipping at Andaman and Nicobar Island.

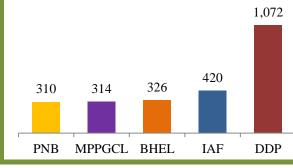
As part of MDP, "Training on Public Procurement" organised by DoE, Min of Finance at National Institute of Financial Management, Faridabad, Four training was conducted during the month of February 2020.

#### Top five eProcurement, ePublishing and XML entities for this month

eProcurement

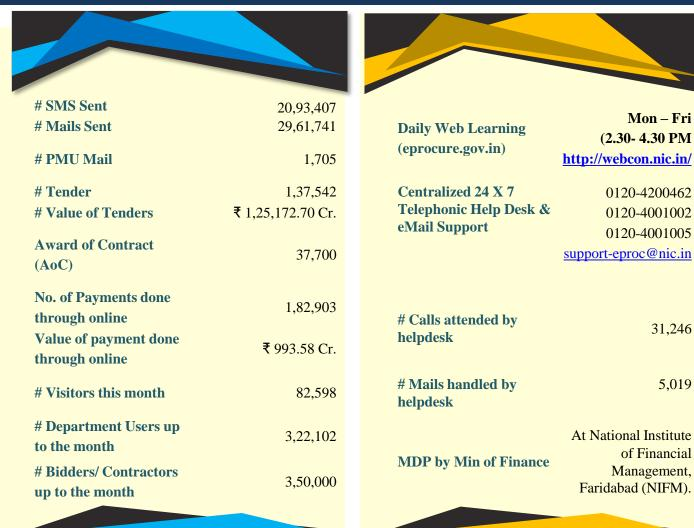


ePublishing



28,145 2,812 ■ Ministry of Railway **■** CPWD 1,133 1,031 ■ HPLC DAE ■ NTPC Limited

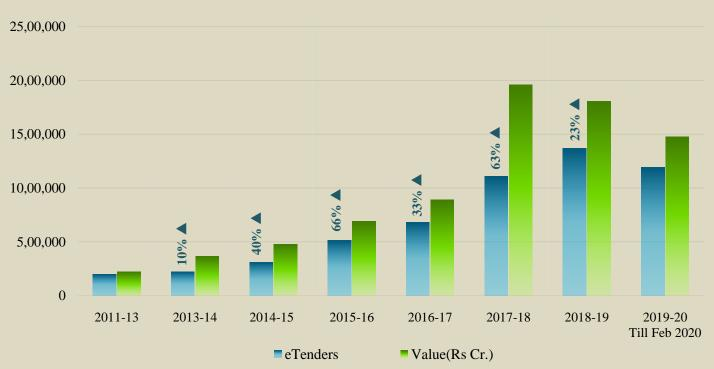
## **Monthly Statistics and Support / Assistance (eprocure.gov.in)**

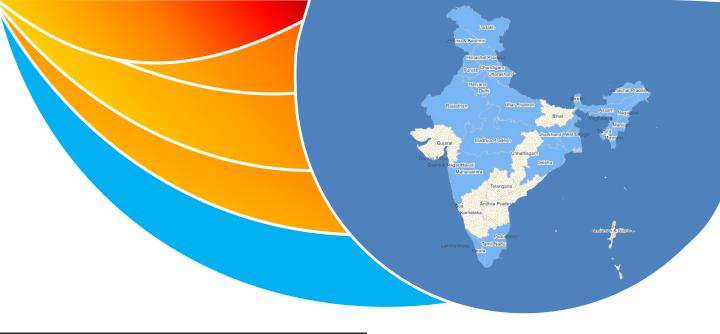


31,246

5.019

#### GePNIC growth over the year





## MAJOR USERS

Ministry of Culture, VOCPT, AAICLAS, Hindustan Copper Limited, Talcher Fertilizers Limited, Telecommunications Consultants India Limited. Damodar Valley Corporation, Ircon International, DDA, RCFL, BSNL, NTPC Limited, AAI, NHPC Limited, EIL, NALCO, Numaligarh Refinery, NHAI, FACL, REIL, THDC, DMRC, NHDC Ltd. HSCL, MTNL, Chennai Port Trust, Mumbai Port Trust, STC, NHIDC, BCPL, ALIMCO, Bridge and Roof, ITDC, POSOCO, PDIL, IOCL, CMRL, GSL, HSL, MIDHANI, BEL, Vizag Port Trust.

ICMR, CWC, Labour Bureau, National Pension System Trust, EPFO, ESIC, AIIMS - New Delhi, Jodhpur, Raipur, Nagpur, Rishikesh, IIT- Delhi, Indore, Kanpur, Mandi, BHU Varanasi, Ropar IIM - Ahmedabad, Indore, Lucknow, IISER – Kolkata, Mohali, Pune, NIT - Calicut, Durgapur, Hamirpur, IWAI, National Council of Science Museums, JNU, JNPT, Film and Television Institute of India, IIEST Shibpur, VMMC and Safdarjung Hospital, Jamia Millia Islamia, National Institute of Ocean Technology, IGNOU, MES, FCI, DRDO, Department of Posts, ASI, Assam Rifles, BRO, BSF, Dir. Gen. Defence Estates(HQ), DARE, Indian Army, Indian Air Force, Indian Navy, ITBP, CISF, NDRF, Delhi Police, Indian Coast Guard, NSG, SSB, Ministry of Road Transport and Highways, CRPF, Department of Revenue, IDS, DeitY, GSI. Development Ministry of Shipping, Commissioner(MSME) Directorate General Health Services - MHFW, Madras Fertilizers, ITPO, DMS.











State/Organization

Central Public

1 Maharashtra

2 Uttar Pradesh

3 West Bengal

4 Kerala

5 Rajasthan

7 Haryana

9 Odisha

14 Assam

15 Tripura

Tamil Nadu

12 Himachal Pradesh

NCT of Delhi

16 Chandigarh UT

17 Uttarakhand

18 Jharkhand

19 Puducherry

20 Lakshadweep

22 Daman and Diu

Haveli

23 Nagaland

24 Meghalaya

25 Manipur

26 Mizoram

28 Sikkim

Total

2 PMGSY

Limited,

Limited. 4 Mazagon Dock

> Limited, Bharat Electronics Limited, Garden Reach Ship Builders and Engineers Limited Chennai Petroleum

Corp Ltd

TOTAL

Dadra and Nagai

Arunachal Pradesh

**OTHERS** 1 Coal India Limited

3 Indian Oil Corp Ltd

Derence PSU - Goa Shipyard Limited, Hindustan Shipyard

Mishra Dhatu Nigam

11 Punjab PWD

6 Madhya Pradesh

8 Jammu & Kashmir

Procurement Portal STATES

No.

22143

23159

19552

14574

11093

7037

5255

4827

4603

4384

3580

2465

2021

1939

864

746

614

520

291

233

49

47

26

23

18

15

9

3

2

107949

3040

2447

1497

392

74

137542

### NIC eProcurement (GePNIC) Tender Statistics for the Month of February - 2020

**During the Month** 

(February 2020)

Value (Rs.

in crores)

43088.40

9379.27

21153.58

3483.62

3538.27

7957.52

6477.91

3632.70

1247.85

1555.16

2490.15

1195.88

968.73

524.19

3345.18

344.05

642.27

1091.10

111.75

28.24

13.12

82.22

91.30

0.25

774.42

213.28

29.50

77.25

13.63

70462.38

2008.10

5640.36

3847.05

126.40

0.00

125172.70

No.

22621

23302

17605

11097

9987

3267

5707

2921

4145

4823

4586

2850

1703

1047

1055

725

592

580

575

157

37

74

45

2

4

41

6

1

1

96935

3525

1502

1716

407

94

126800

Current Financial Year - 2019-20 **Previous Month** 

Value (Rs.

in crores)

175445.36

6119.98

8164.70

3723.27

2868.45

4411.74

4340.02

1876.79

1137.36

3034.24

3621.56

1697.07

880.01

795.67

3689.83

772.63

131.52

1120.13

625.97

52.16

5.58

51.53

36.35

0.00

40.57

114.69

7.74

14.12

0.00

49333.71

3463,22

5527.34

2895.02

61.16

0.00

236725.80

(January 2020)

No.

206376

197649

150065

94630

104485

62590

61429

51464

41887

21069

36586

29922

10751

23982

5267

4584

6128

5782

9091

1112

370

526

394

122

101

150

31

52

23

920242

31359

13932

18652

3966

1060

1195587

Up to the month 2019-

Value (Rs.

in crores)

695329.05

119355.60

103521.49

31527.30

30989.02

59561.48

88801.69

46836.70

12928.08

13282.82

42307.84

13852.55

7438.27

15950.34

20165.08

3931.06

3439.22

9546.91

24486.73

337.10

124.53

550.28

553.43

1318.35

1197,05

2314.83

50.99

563.64

149.99

655082.37

49247.36

41087.57

33000.84

2064.09

0.00

1475811.29

Financial Year

2007-08

onwards to

2018-19

No.

731115

729033

466455

387125

352356

241351

27946

107296

126712

278567

142607

53032

38266

205908

18870

3666

58725

19592

45336

4545

665

3848

287

141

409

744

180

166

389

3314217

152563

136163

99135

12951

5939

4452083

Value (Rs. in

crores)

2705944.20

422092.06

663428.37

233478.46

129017.51

518459.28

36267.76

47386.67

74265.59

242675.91

103263.70

42775.12

21146.13

91108.31

47734.39

6144.12

14040.61

51169.47

229151.07

2202.77

205.31

5876.04

650.36

629.31

4118,40

10765.22

1046.44

2990.35

2892.22

3004980.98

178612.42

358503.38

153217.60

5466.83

13.93

6406739.33

**Cumulative Tenders** 

No.

937491

926682

616520

481755

456841

303941

89375

158760

168599

299636

179193

82954

49017

229890

24137

8250

64853

25374

54427

5657

1035

4374

681

263

510

894

211

218

412

4234459

183922

150095

117787

16917

6999

5647670

Value (Rs.

in crores)

3401273.25

541447.66

766949.86

265005.77

160006.52

578020.76

125069.45

94223.38

87193.67

255958.73

145571.54

56627.66

28584.40

107058.65

67899.47

10075.18

17479.83

60716.39

253637.80

2539.87

329.84

6426.32

1203.79

1947.66

5315.45

13080.05

1097.43

3553.99

3042.20

3660063.35

227859.78

399590 95

186218.44

7530.92

13.93

7882550.62

**Bid Awards** 

2019-20

Up to the Month

No.

46447

84508

15280

37434

48147

1718

22692

4076

242

10555

2977

11098

5125

486

2027

2345

77

570

280

288

0

153

76

8

47

15

1

13

6

250244

20963

1187

141

116

331080

11982

Contract

Value

(Rs. in

crores)

742835.53

44995.35

6052.31

48859.65

16316.55 3069.82

19409.44

1557.74

8734.41

4473.90

6734.75

3384.65

348.93

6457.27

1576.29

2158.66

6150.09

112.16

228.21

25.21

28.61

88.83

55.95

1.39

183.86

73.23

181164.72

34298.09

5342.80

469.25

119.74

1011081.01

46850.87

0.00

33.99

53.46