

https://eprocure.gov.in

National Informatics Centre A-Block, CGO Complex Lodhi Road, Delhi-110 003 cppp-nic@nic.in

Procurement Policy Division Department of Expenditure Ministry of Finance North Block New Delhi cppp-doe@nic.in

Centralized 24 X 7 Telephonic Help Desk & eMail Support 0120-4200462 / 0120-4001002 support-eproc@nic.in



CPPP Newsletter

November 2020

In the month of November 2020 around 82,000 tenders were process worth ₹2 Lakh Crores.

Central Public Procurement Portal (CPPP) of Government of India is operational since 2012. It hosts the Government eProcurement System (GePNIC[®]) developed by National Informatics Centre in close coordination with Department of Expenditure, Ministry of Finance. CPPP provides a single point access to all the tendering information on various procurements made across the country.

It facilitates :

ePublishing - Publishing of tender enquiries, corrigendum & award of contract details.

XML - Facilitates publishing of tender comprehensive information of other eProcurement system

eProcurement - Facilitated through – GePNIC[®] implemented in 600 around Central Government Ministries/ Departments and Public Sector Units, it is also being rolled out across India in 30 State Government /Union Territories.



Important Information

0	
+	~
σ	0
Ð	N
at	R
Δ	
R	C

Single Tender Enquiry - Procurement from a single source :


- It is in the knowledge of the user department that only a particular firm is the manufacturer of the required goods.
- In a case of emergency, the required goods are necessarily to be purchased from a particular source and the reason for such decision is to be recorded and approval of competent authority obtained.
- For standardisation of machinery or spare parts to be compatible to the existing sets of equipment (on the advice of a competent technical expert and approved by the competent authority), the required item is to be purchased only from a selected firm

Percentage share of Tender Category / Percentage share of Tender Type



Highlights

- 6th Annual Asia Pacfi c Public Electronic Procurement Network Conference (Virtual) was organized by Asian Development Bank on 3rd to 5th November 2020.
- NIC was invited to deliver lecture on 'GePNIC Progress and Milestone' with an emphasis use of AI in the context of eProcurement.
- The Virtual Conference was attended by around 300 delegates across 20 Times Zones.



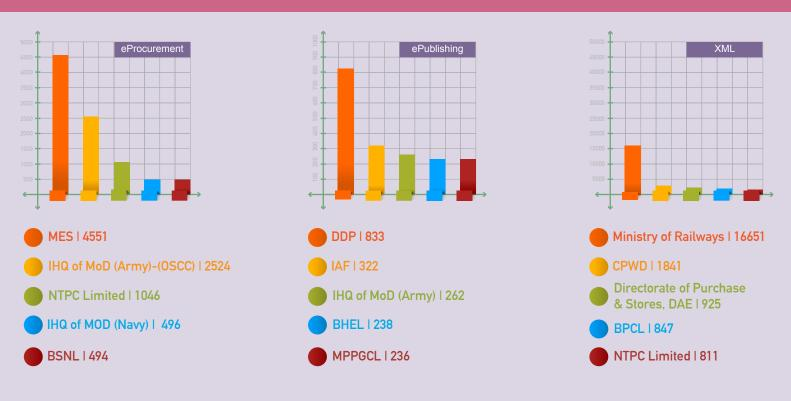


November 2020

Glimpse of Major Workshop During this Month

One day training program on eProcurement was conducted for Maharashtra State HindiSindhiGujarati Sahitya Academy Mumbai.	One day training program on eAuction system was conducted for each Bhadohi Industrial Development Authority, Bhadohi, Soil Conservation & Watarshed Management Commissioner of Agriculture, Maharashtra, Maharashtra State Road Transport Corporation Osmanabad.					
Half day training program on eAuction system was conducted for V. O. Chidambaranar Port Trust.	Half day training on eProcurement was given to the participants of Industrial Guidance Bureau, State Reforms Action Plan 2020.	Half day training programme was conducted on eProcurement for Chennai Metro Water.				
An awareness meeting for utilizing e-Procurement Services was conducted for National Projects Construction Corporation.	An awareness session was conducted for the officials of Department of Atomic Energy (DAE).	Half day training session was conducted for Pre-Qualified bidders on e-Auction portal of NHAI.				
GePNIC Webinar Training was conducted to the RD department officials from Kerala and Karnataka.	One day training on GePNIC Portal was given to the Ordinance Factories, Institute of Learning, Avadi, Chennai through WebEx.	Four round of trainings were conducted for MDP course at NIFM.				

Top five eProcurement / ePublishing / XML entities for this month





November 2020

Monthly Statistics and Support / Assistance (https://eprocure.gov.in)

# SMS Sent	16,78,187
# Mails Sent	23,65,422
# PMU Mail	1,705
# Tender	82,396
# Value of Tenders	₹ 2,05,655.63 Cr.
Award of Contract (AoC)	31,876
No. of Payments done through online	1,20,138
Value of payment done through online	₹ 1,054.53 Cr.
# Visitors this month	~ 1,52,849
# Department Users up to the month	3,52,764
# Bidders/ Contractors up to the month	3,80,000

Daily Web Learning (eprocure.gov.in)	Mon – Fri (2.30- 4.30 PM) http://webcon.nic.in/
Centralized 24 X 7 Telephonic Help Desk & eMail Support	0120-4200462 0120-4001002 0120-4001005 support-eproc@nic.in
# Calls attended by helpdesk	36,651
# Mails handled by helpdesk	3,954
# People who attended Web Learning	140
# Tender Cum Auction	505

Joined this Month

- National Institute of Rock Mechanics -Ministry of Mines
- Dattopant Thengadi National Board For Workers Education and Development -Ministry of Labour and Employment
- Ministry of Tourism
- All India Institute Of Medical Science, Bibinagar -Ministry of Health and Family Welfare

Procuring entities floated first tender in this month


- ONGC Mangalore Petrochemicals Limited(OMPL)
- Dattopant Thengadi National Board For Workers Education and Development
- Digital Shiksha and Rojgar Vikas Sansthan
- Ministry of Drinking Water and Sanitation
- National Pharmaceutical Pricing Authority
- ReserveBank Information technology Pvt Ltd.



Major Users

National Fertilizers Limited, Dr. Ram Manohar Lohia Hospital, Talcher **Fertilizers** Limited. Telecommunications Consultants India Limited. NHSRCL, Ministry of Culture, VOCPT, AIISH. Damodar Valley Corporation, AAICLAS, Hindustan Copper Limited, Ircon International, DDA, RCFL, BSNL, NTPC Limited, AAI, NHPC Limited, EIL, NALCO, Numaligarh Refinery, NHAI, FACL, REIL, THDC, DMRC, NHDC Ltd. HSCL, MTNL, Chennai Port Trust, Mumbai Port Trust, STC, NHIDC, BCPL, ALIMCO, Bridge and Roof, ITDC, POSOCO, PDIL, IOCL, CMRL, GSL, HSL, MIDHANI, BEL, Vizag Port Trust.

Railway Board, ICMR, CWC, Labour Bureau, National Pension System Trust, EPFO, ESIC, AIIMS -New Delhi, Jodhpur, Raipur, Nagpur, Rishikesh, IIT-Delhi, Indore, Kanpur, Mandi, BHU Varanasi, Ropar IIM – Ahmedabad, Indore, Lucknow, IISER – Kolkata, Mohali, Pune, NIT - Calicut, Durgapur, Hamirpur, IWAI, National Council of Science Museums, JNU, JNPT, Film and Television Institute of India, IIEST Shibpur, VMMC and Safdarjung Hospital, Jamia Millia Islamia, National Institute of Ocean Technology, IGNOU, MES, FCI, DRDO, Department of Posts, ASI, Assam Rifles, BRO, BSF, Dir. Gen. Defence Estates(HQ), DARE, Indian Army, Indian Air Force, Indian Navy, ITBP, CISF, NDRF, Delhi Police, Indian Coast Guard, NSG, SSB, Ministry of Road Transport and Highways, CRPF, Department of Revenue, IDS, DeitY, Ministry of Shipping, GSI, Development Commissioner(MSME) Directorate General Health Services - MHFW, Madras Fertilizers, ITPO, DMS.





November 2020

NIC eProcurement (GePNIC) Tender Statistics for the Month of Nov. 2020

	State Organization	Current Financial Year - 2020-21					Financial Year		Quantative		Bid Awards		
S.No.		e e e e e e e e e e e e e e e e e e e			Previous Month October 2020		Upto the Month 2020-21		2007-08 onwards to 2019-20		Cumulative Tenders		2020-21 Up to the Month
		No.	Value (In Rs. Cr.)	No.	Value (In Rs. Cr.)	No.	Value (In Rs. Cr.)	No.	Value (In Rs. Cr.)	No.	Value (In Rs. Cr.)	No.	Value (In Rs. Cr.)
	Central Public Procurement Portal	17244	137469.70	19629	39987.29	137280	525375.61	953272	3416942.19	1090552	3942317.80	31880	62277.58
	States												
1	Uttar Pradesh	12599	376.42	16984	12398.46	123232	122884.01	643658	784261.89	766890	907145.90	20567	9306.06
2	West Bengal	8084	7992.03	8361	2611.91	51710	20430.65	493916	267473.06	545626	287903.71	24565	6790.87
3	Maharashtra	6444	2883.93	11703	4443.05	83429	35579.69	946621	545982.17	1030050	581561.86	42748	15574.44
4	Kerala	4861	3075.72	10744	5189.25	69338	36152.75	465659	168865.85	534997	205018.60	33837	151092.22
5	Jammu & Kashmir	4030	1372.61	4765	1019.40	29360	11776.86	171830	87890.67	201190	99667.53	187	49.86
6	Madhya Pradesh	3759	3909.48	3041	1881.37	32976	69110.35	93461	148894.90	126437	218005.25	15446	31928.16
7	Rajasthan	3291	3669.07	6821	11726.22	45339	52531.35	308353	582941.85	353692	635473.20	1726	4715.99
8	Haryana	3012	3310.86	3579	1341.16	31115	21928.34	163940	98655.48	195055	120583.82	12610	6180.29
9	Punjab PWD	2893	1329.61	3178	1415.90	24059	12301.49	85472	58117.53	109531	70419.02	9563	13198.81
10	Odisha	2888	1897.65	2076	1829.41	14753	10602.03	302096	256913.06	316849	267515.09	9270	5729.93
11 12	Tamil Nadu Himachal Pradesh	2447 1271	3176.88 417.84	2336 1219	4873.27 5043.99	27813 8985	33091.26 10490.98	181771 50367	149201.81 29554.45	209584 59352	182293.07 40045.43	2383 2453	7329.46 2405.00
13	NCT of Delhi	1026	990.72	1309	774.18	05/5						50.4	
14	Uttarakhand	779	1906.79	805	710.30	8545	5762.70	231840	107433.77	240385	113196.47	561	155.94
15	Tripura	695	330.14	581	336.81	4830	6565.50	25862	62147.51	30692	68713.00	216	600.28
16	Ladakh	600	164.64	754	402.10	4566 3654	2754.18	8812	10497.16	13378	13251.33	3177	1532.07
17	Assam	488	2892.12	523	6651.73	3654 3502	1308.00 24483.35	412	3042.20 71073.59	4066 28390	4350.20 95556.94	93 2249	17.04 9837.98
18	Jharkhand	432	1373.34	643	928.40	2375	24483.35 3805.60	24888 54761	253844.50	28390 57136	257650.10	2249 53	33.07
19	Chandigarh UT	277	220.57	372	177.53	2969	2132.57	65474	18076.49	68443	20209.06	999	980.57
20	Andaman	234	896.34	219	546.62	1593	2468.89	445	2982.42	2038	5451.31	144	29.40
21	Puducherry	199	73.81	146	25.95	913	456.09	5864	2615.71	6777	3071.81	266	121.92
22	Daman and Diu	64	493.48	37	317.52	408	1614.64	736	1214.10	1144	2828.74	48	172.62
23	Manipur	42	2865.17	41	319.11	341	4251.62	905	13098.97	1246	17350.59	17	863.61
	Dadra & Nagar Haveli	29	167.74	48	408.69	377	1108.02	4425	6481.13	4802	7589.14	64	187.30
25	Lakshadweep	21	24.81	34	4.64	243	113.73	1053	333.81	1296	447.54	14	0.60
26	Nagaland	17	78.76		2.55	42	96.21	264	1948.07	306	2044.28	25	17.77
27	Arunachal Pradesh	15	95.02	7 2	32.27 2.29	61	1600.82	218	3553.99	279	5154.81		23.79
28	Sikkim Meghalava	14	65.47		2.29 128.24	30 47	392.89 672.05	412 513	3042.20	442	3435.09 6004.56	1 15	25.44 10.61
29 30	Meghalaya Mizoram	9 3	358.03 0.00		0.00	47 28	672.05 36.27	214	5332.51 1097.43	560 242	6004.56 1133.70	1	0.00
	Total	60523	60409.06	80341	65542.32	576633	496502.90	4334242	3746568.28	4910875	4243071.18	183301	268911.0
	Others												
1	Coal India Ltd.	2277	2944.99	2606	8413.42	19111	80901.14	186291	234822.27	203125	315723.40	15189	30909.43
	Indian Oil Corp Ltd.	1379	3537.72	1672	6551.31	12041	35064.73	119039	189748.75	129701	224813.48	6981	35993.30
	Defence PSU *	365	420.80	402	295.30	2489	2292.64	17259	7588.77	162457	9881.41	111	264.50
4	PMGSY	333	813.56	1524	5027.68	11304	28760.00	151486	402031.27	19383	430791.27	795	3269.59
	Bharat Heavy Electricals Ltd." Chennai	193	59.79	13	1.76	214	64.94		0.00	7628	64.94		0.94
6	Petroleum Corp Ltd.	82	0.00	93	0.00	623	0.00	7087	13.93	21	13.93	76	42.90
	Total	82396	205655.63	106280	125819.08	759695	1168961.97	5768676	7997715.45	6445975	9166677.41	238336	401669.34

* comprises of Goa Shipyard Limited, Hindustan Shipyard Limited, Mishra Dhatu Nigam Limited, Mazagon Dock Limited, Bharat Electronics Limited,

Garden Reach Ship Builders and Engineers Limited.