

http://eprocure.gov.in



CPPP NEWSLETTER



Central Public Procurement Portal (CPPP) of Government of India is



operational since 2012. It hosts the Government eProcurement System (GePNIC[®]) developed by National Informatics Centre in close coordination with Department of Expenditure, Ministry of Finance. CPPP provides a single point access to all the tendering information on various procurements made across the country.

It facilitates :

ePublishing - Publishing of tender enquiries, corrigendum & award of contract details.

XML - Facilitates publishing of tender comprehensive information of other eProcurement system.

eProcurement - Facilitated through - GePNIC[®] implemented in 673 around Central GovernmentMinistries / Departments and Public Sector Units, it is also being rolled out across India in 31 State Government /Union Territories.

In January 2022 **# Tenders :** 1.20 Lakh tenders **# Value of Tenders :** ₹ 2.70 Lakh Crores

5

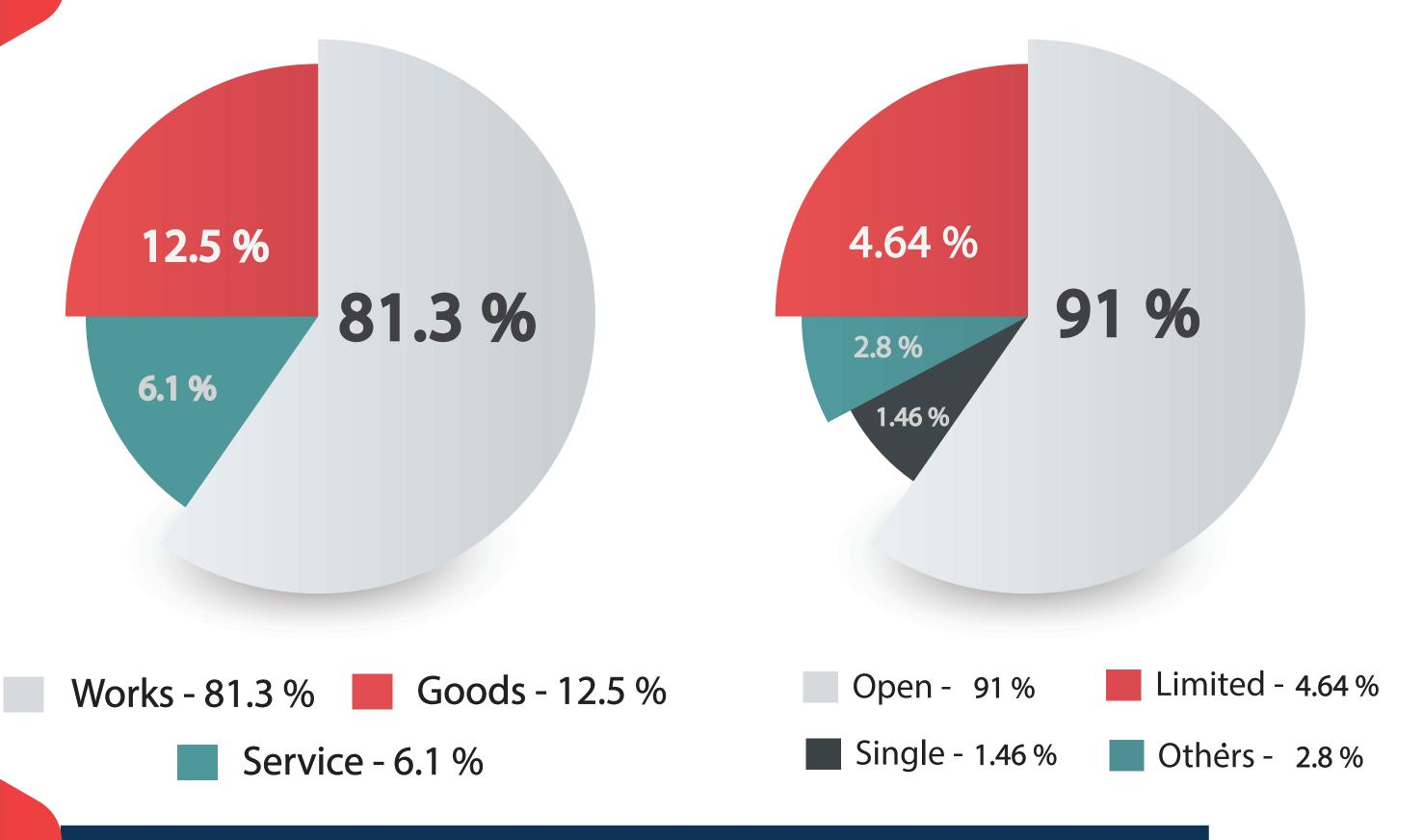
Cumulative Tenders

Tenders : 82.09 Lakhs

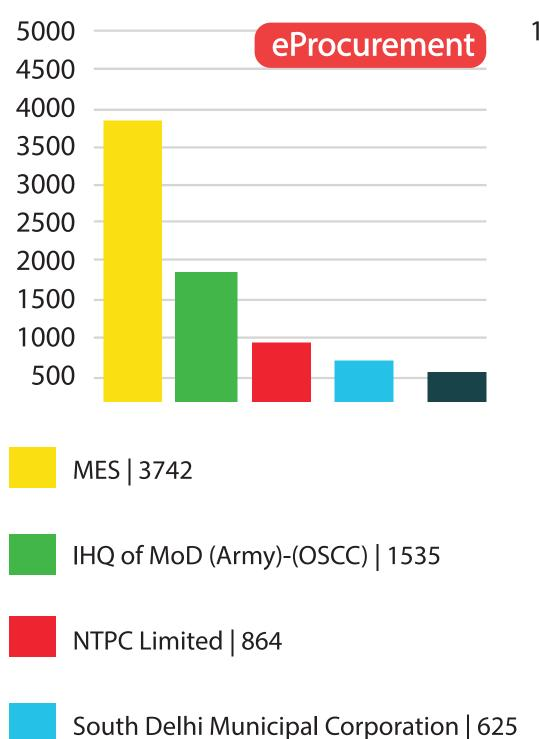
Value of Tenders : ₹ 114 Lakh Crores

National Informatics Centre A-Block, CGO Complex Lodhi Road, Delhi - 110003 cppp-nic@nic.in Procurement Policy Division Department of Expenditure Ministry of Finance North Block New Delhi cppp-doe@nic.in Centralized 24 X 7 Telephonic Help Desk & eMail Support 0120-4200462 | 0120-4001002 support-eproc@nic.in

Percentage share of Tender Category / Tender Type



Top Five eProcurement /ePublishing / XML Entities during this Month



1000	ePublishing
900	
800	
700	
600	
500	
400	
300	
200	
100	

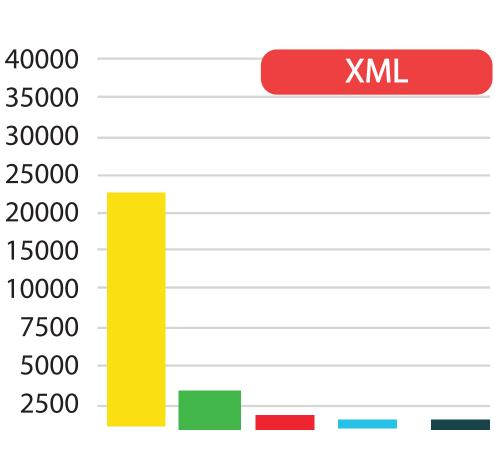
Western Coalfields Limited | 228

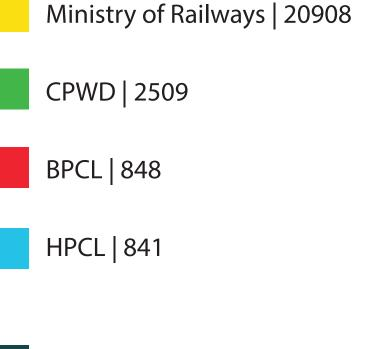
Madhya Pradesh Power Generating Company Limited | 178

Indian Air Force | 166

Department of Fertilisers | 116

NTPC Limited | 634







Bharat Heavy Electricals Limited | 116

Monthly Statistics and Support / Assistance (https://eprocure.gov.in)

# SMS Sent	23,72,666	Daily Web Learning	(http://webcon.nic.in/)
# Mails Sent	30,44,424	eAuction	Wed (2.00- 5.30 PM)
# PMU Mail	1,613	eProcurement	Mon – Fri (2.30 - 4.30 PM)
# Tender	1,20,343	Centralized 24 X 7	0120-4200462
# Value of Tenders	₹ 2,70,220.08 Cr.	Telephonic Help Desk	0120-4001002
# Award of Contract (AoC)	37,971	& eMail Support	0120-4001005
# No. of Payments	1,89,016		support-eproc@nic.in
done through online		# Calls attended by	37,964
# Value of online	₹ 1,307.83 Cr.	helpdesk	57,501
Payment's		# Mails handled by	3,660
# Visitors this month	1,05,316		5,000
# Department Users	4,16,213	helpdesk	
up to the month		# Tender Cum Auction	644
# Bidders/ Contractors	3,90,000	# Web Learning	85
up tơ the month		Participants	

Joined this month

Procuring entities floated first tender in this month

1. Ahmedabad Municipal Corporation -Govt of Gujarat **2.** National Institute of Public Finance and Policy - Ministry of Finance **3. Indian Academy of Sciences -**Ministry of Science and Technology 4. IIT Mandi iHub and HCI Foundation -Ministry of Corporate Affairs

 Institute of Teaching and Research in **Ayurveda - Ministry of AYUSH** Information and Library Network **Centre - Ministry of Education** Indian Institute of Petroleum and **Energy - Ministry of Petroleum &** Natural Gas

Glimpse of Major Workshop During this Month

 Online training on eProcurement for 2020 Batch UPPCS SDM Probationers by NIC UP team, 45 number of officials attended the training.

- Full day online training on eProcurement for the officials of Ministry of Home Affairs, Ahmedabad Municipal Corporation and Dr. Ambedkar International Centre. Around 22 participants attended the training.
- Half day training on eProcurement for Arms & Service Officers of ARTRAC organized by Arun Jaitley National
- Institute of Financial Management. Around 37 officials attended the training.
- Two online half day training on QCBS process flow available on CPP Portal for Madhya Pradesh Metro Rail Corporation Limited (MPMRCL) and Brahmaputra Valley Fertilizer Corporation Limited. Around 12 participants attended the training.
- Two half day training on eProcurement organized by Institute of Secretariat Training and Management. Around 115 officials attended the training.
- As part of MDP, "Training on Public Procurement" organised by DoE, Min of Finance at Arun Jaitley National Institute of Financial Management, Faridabad, 1 trainings were conducted during the month January 2022. Around 75 officials attended the training.
- One day training on eProcurement for officials of Lakshadweep Public Works Department (LPWD), 9 participants attended the training.
- One-day training for officials of District Social Welfare Office Kupwara Srinagar on e-Procurement. The training was attended by 3 Officers.







• Two days training on e-Procurement for officials of GGM Science College Jammu Officials at Jammu (J&K). Training was

attended by 7 participants.

New Feature

"Letter of Intent/Letter of Acceptance (Lol/LoA) " has been introduced. Process :

- 1. Tender Inviting Authority sends an intimation to Bidder to whom the tender has to be awarded, asking for acceptance of the contract as per terms and conditions of the tender.
- 2. Bidder conveys his acceptance online
- 3. Contract is awarded to the Bidder with proper notifications.
- 4. All documents are Digitally signed.

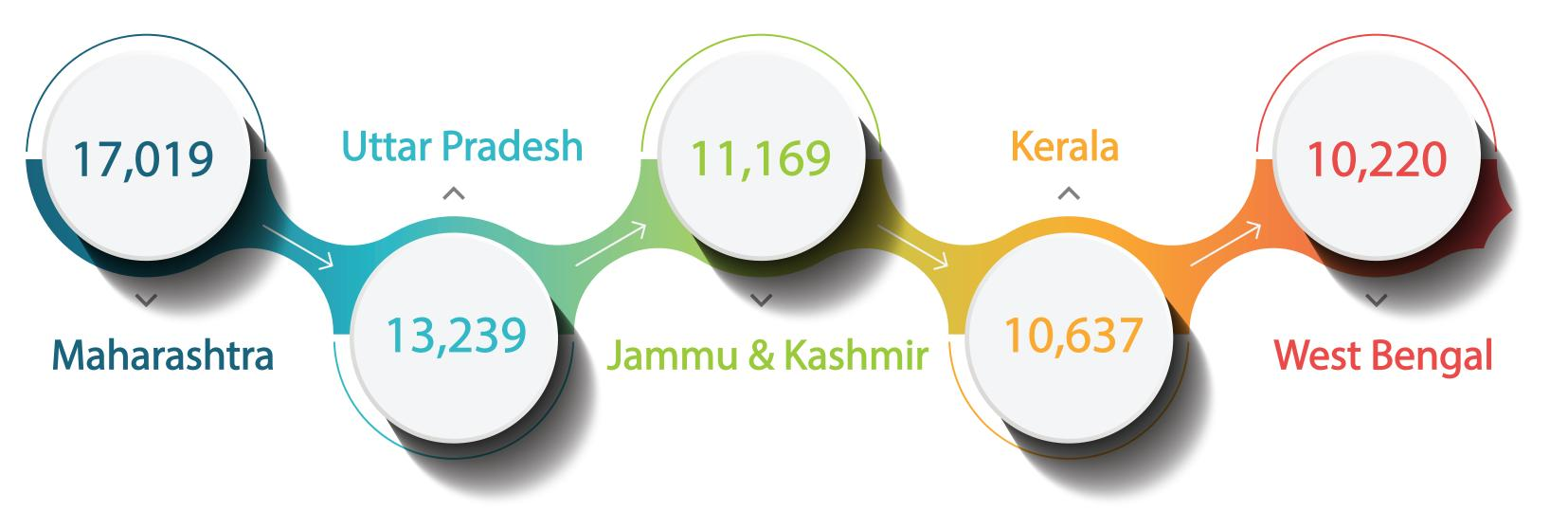
- "Letter of Intent/Letter of Acceptance (Lol/LoA) " has been introduced. Feature :
- 1. It is a configurable feature.
- 2. Gets enabled after Financial Evaluation.
- 3. Time period can be decided by TIA
- 4. Accept / Reject / Recycle the reply of Bidder.

Highlights


Madhya Pradesh e-Tenders portal recieves Award of appreciation for 19th CSI SIG e-Governance Awards 2021 Portal Link - https://mptenders.gov.in/



Top 5 States / UTs | Tender Count Wise during this month



Top 5 States / UTs | Value of Tenders Wise during this month





NIC eProcurement (GePNIC[©]) Tender Statistics for the Month of January 2022

					cial Year -			Cumulative		Bid Awards 2021-22	
S.No.	State Organization	During January	2022	Previous Month December 2021		Upto the Month 2021-22		Tenders Since inception		Up to the Month	
		No.	Value (In ₹ Cr.)	No.	Value (In ₹ Cr.)	No.	Value (In ₹ Cr.)	No.	Value (In ₹ Cr.)	No.	Value (In ₹ Cr.
4	Central P	ublic	Procure	ment F	Portal						
1	Central Govt Organisation	4,539	32,274.02	5,645	45,987.95	44,719	248,586.11	642,125	3,234,217.80	6,873	110,814.2
2	Central CPSEs	3,574	50,756.74	3,797	47,890.26	29,811	311,112.73	102,190	1,253,404.71	3,388	24,308.4
3	Defence Establishments	6,774	7,106.34	7,592	4,047.85	75,085	42,007.38	523,079	235,975.66	27,835	15,114.6
4	Pradhan Mantri Gram Sadak Yojana	943	7,578.66	732	2,473.29	9,567	37,300.14	178,986	487,215.53	2,434	9,700.{
	SUB TOTAL (A)	15,830	97,715.75	17,766	100,399.36	159,182	639,006.36	1,446,380	5,210,813.70	40,530	159,937
	SUB TOTAL (A) Major Ce								5,210,813.70	40,530	159,937.
B									5,210,813.70	40,530 15,359	159,937 65,857.8
B 1	Major Ce Coal India	entral P	Public Se	ector E	Enterpris	ses & I	Defence I	PSUs			65,857.8
B 1 2	Major Ce Coal India Limited	entral P 3,258	Public Se 11,302.53	ector E 3,873	Enterpris 16,717.53	ses & [28,154	Defence I 107,083.42	PSUs 247,841	450,541.24	15,359	65,857.8 19,679.2
B 1 2	Major Ce Coal India Limited Indian Oil Corp Ltd	entral P 3,258 1,086	Public Se 11,302.53 3,769.95	ector E 3,873 1,522	Enterpris 16,717.53 6,984.81	S ES & I 28,154 12,643	Defence I 107,083.42 51,810.09	PSUs 247,841 149,631	450,541.24 292,530.92	15,359 5,663	
B 1 2 3	Major Ce Coal India Limited Indian Oil Corp Ltd NTPC Bharat Heavy Electricals	entral P 3,258 1,086 968	Public Se 11,302.53 3,769.95 60,929.02	ector E 3,873 1,522 1,069	Enterpris 16,717.53 6,984.81 6,367.25	Ses & I 28,154 12,643 10,737	Defence I 107,083.42 51,810.09 77,750.04	PSUs 247,841 149,631 59,508	450,541.24 292,530.92 93,713.16	15,359 5,663 626	65,857.8 19,679.2 1,582.7
B 1 2 3 4	Major Ce Coal India Limited Indian Oil Corp Ltd NTPC Bharat Heavy Electricals Limited Defence	entral P 3,258 1,086 968 699	Public Se 11,302.53 3,769.95 60,929.02 446.61	ector E 3,873 1,522 1,069 599	Enterpris 16,717.53 6,984.81 6,367.25 825.33	SES & [28,154 12,643 10,737 4,401	Defence F 107,083.42 51,810.09 77,750.04 4,955.24	PSUs 247,841 149,631 59,508 7,374	450,541.24 292,530.92 93,713.16 7,019.83	15,359 5,663 626 180	65,857.8 19,679.2 1,582.7 748.9

Bharat Electronics Ltd, Garden Reach Ship Builders and Engineers Ltd.

NIC eProcurement (GePNIC[©]) Tender Statistics for the Month of January 2022

	State Organization	Current Financial Year - 2021-22					Cumulative Tenders		Bid Awards 2021-22		
		During January 2022		Previous Month December 2021		Upto the Month 2021-22		Since inception		Up to the Month	
		No.	Value (In ₹ Cr.)	No.	Value (In ₹ Cr.)	No.	Value (In ₹ Cr.)	No.	Value (In ₹ Cr.)	No.	Value (In ₹ Cr.)
C States & Union Territories											
1	Maharashtra	17,019	13,420.71	16,827	20,038.23	146,876	106,736.96	1,254,323	723,301.52	71,290	15,985,571.5
2	Uttar Pradesh	13,239	9,948.26	40,083	41,959.44	182,212	139,118.95	1,029,447	1,100,276.40	28,668	18,961.3
3	Jammu & Kashmir	11,169	2,292.09	17,145	11,544.31	121,367	39,381.47	345,061	145,659.80	554	80.9
4	Kerala	10,637	4,225.44	9,792	4,966.43	73,519	26,763.19	635,363	250,346.99	37,606	26,531.
5	West Bengal	10,220	4,214.02	11,127	5,662.19	72,528	28,873.36	669,183	333,854.62	32,336	2,024,146.4
6	Rajasthan	7,155	10,228.72	6,122	9,763.48	66,957	93,801.60	440,131	750,797.63	2,208	6,203.9
7	Madhya Pradesh	6,437	16,281.87	5,748	6,266.45	47,708	85,135.09	196,667	338,215.93	21,265	38,002.8
8	Haryana	4,525	4,433.93	5,358	4,113.04	47,708	41,480.75	260,757	172,862.00	21,857	26,143.
9	Tamil Nadu	3,661	6,249.84	2,946	2,631.00	22,459	29,501.30	246,706	242,133.74	2,098	7,286.
10	Odisha	2,961	6,110.76	11,771	11,144.76	41,997	42,463.01	372,760	324,954.38	9,539	9,616. ⁻
11	NCT of Delhi	2,594	1,966.70	3,503	1,725.18	19,073	20,281.00	267,925	138,667.51	660	1,056.4
12	Punjab	1,827	811.21	9,018	3,574.91	49,846	24,678.19	171,338	100,680.37	20,216	48,221.8
13	Himachal Pradesh	1,659	1,038.26	1,641	1,558.50	14,453	10,467.96	79,388	54,546.40	4,053	3,401.8
14	Jharkhand	1,210	6,032.08	1,497	5,631.51	9,872	33,193.88	70,630	298,087.58	235	1,349.:
15	Uttarakhand	773	4,072.82	2,419	3,289.23	11,283	20,049.87	46,379	95,830.91	384	883.
16	Tripura	754	623.67	906	778.22	8,495	6,129.24	25,037	21,024.97	5,643	3,205.
17	Chandigarh UT	571	308.30	138	28.34	5,674	1,892.34	76,218	22,998.70	830	770.
18	Ladakh	364	246.48	401	121.06	6,592	3,859.00	13,468	9,376.74	733	199.
19	Assam	356	1,773.77	545	4,162.93	3,227	15,420.89	34,898	126,490.25	1,764	7,138.3
20	Andaman	279	25.18	357	62.40	2,216	668.27	5,455	7,034.35	263	37.4
21	Goa	266	169.46	1,094	712.10	2,939	3,444.94	3,262	5,534.14	222	224.
22	Puducherry	243	54.47	137	111.50	1,229	628.56	8,802	3,936.64	433	211.
23	Manipur	61	516.71	75	730.77	454	3,531.91	1,852	25,761.69	46	2,664.
24	Dadra and Nagar Haveli	59	350.18	55	526.61	525	2,097.57	5,562	10,651.37	74	147.
25	Daman and Diu	43	93.77	42	302.98	610	2,714.65	1,983	6,368.58	146	377.
26	Lakshadweep	36	5.58	23	8.01	221	60.12	1,617	958.05	1	0.:
27	Arunachal Pradesh	21 13	66.16 52.97	18 3	101.95 0.30	125 58	1,096.56 144.17	472 381	7,762.98 2,233.37	12 14	66. 11.
28	Nagaland										
29	Mizoram	13	18.08	1	0.00	28	128.81	274	1,262.51	1	0.
30	Meghalaya	9	10.69	5	53.64	55	284.40	630	6,355.47	18	245.
31	Sikkim	6	109.76	10	95.24	50	802.35	518	4,487.70	2	2.
	SUB TOTAL (C)	98,180	95,751.96	148,807	141,664.73	960,356	784,830.37	6,266,48	5,332,453.29	263,171	18,212,760.3
	GRAND TOTAL	120,343	270,220.08	173,991	273.579.06	1.178,968	1,667,775.67	8,209,975	11,400,693.86	325,909	18,462,216.