

Vewsletter October 2022

Tenders 1.38 Lakh # Value of Tenders ₹ 2.53 Lakh Cr.

In October 2022

Department Users up to the month 4.55 Lakhs # Bidders / CONTR. up to the month 4 Lakhs

In October 2022

Tenders 93.84 Lakh # Value of Tenders ₹ 138 Lakh Cr.

Cumulative Tenders

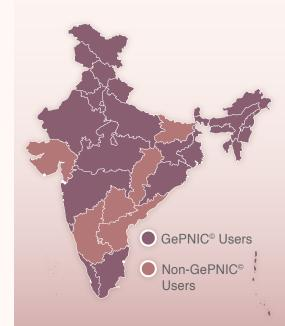
Central Public Procurement Portal (CPPP) of Government of India is operational since 2012. It hosts the Government eProcurement System (GePNIC®) developed by National Informatics Centre in close coordination with Department of Expenditure, Ministry of Finance. CPPP provides a single point access to all the tendering information on various procurements made across the country.

It facilitates:

ePublishing - Publishing of tender enquiries, corrigendum & award of contract details.

XML - Facilitates publishing of tender comprehensive information of other eProcurement system.

eProcurement - Facilitated through - GePNIC® implemented in 706 around Central Government Ministries / Departments and Public Sector Units, it is also being rolled out across India in 31 State Government /Union Territories.





National Informatics Centre A-Block, CGO Complex Lodhi Road, Delhi - 110003 cppp-nic@nic.in



Procurement Policy Division Department of Expenditure Ministry of Finance North Block New Delhi cppp-doe@nic.in



Centralized 24 X 7 Telephonic Help Desk & Email Support 0120-4200462 | 0120-4001002 support-eproc@nic.in


Percentage share of Tender Category / Tender Type

Works

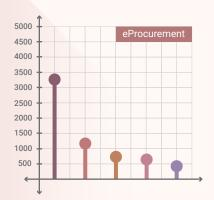
10% Goods

7% Services

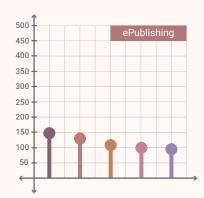
Tender Category



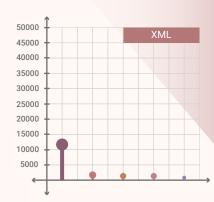
eProcurement / ePublishing / XML Entities during this month



- Military Engineering Services | 3438
- IHQ of MoD (Army)-(OSCC) | 1398
- NTPC Limited | 981
- Bharat Sanchar Nigam Limited | 826
- Directorate of Purchase and Stores | 562



- MPPGCL | 162
- Western Coalfields Limited | 148
- IRCTC Limited | 130
- Indian Air Force | 123
- Department of Defence Production | 117



- Ministry of Railways | 12998
- CPWD | 1810
- BPCL | 803
- HPCL | 727
- AllMS New Delhi Engineering Services Department | 273

Monthly Statistics

SMS alert	20,37,143	Support Calls	28,592	
Mails alert	27,99,962	Support Alert	4,325	
# Tender Cum Auction	700	# People who attended Web Learning	67	
# Tender	1,38,072	Award of Contract (AoC)	29,925	
# Value of Tenders	₹ 2,53,508.30 Cr.	# Visitors this month	1,79,957	
# Payments done through online	1,79,401	Value of payment done through online	₹ 1,328.04 Cr.	

Support / Assistance

(https://eprocure.gov.in)

Daily Web Learning (https://eprocure.gov.in/ cppp/trainingdisp) eAuction Mon – Fri (2.30 - 4.30 pm) Wed (2.00 - 5.30 pm) Centralized 24 X 7
Telephonic Help Desk
& eMail Support

0120-4200462 0120-4001002 0120-4001005 support-eproc@nic.in

Highlight

Delivered a session on 3rd edition of the International Conference On Public Key Infrastructure and its Applications - PKIA 2022 organised by IEEE CS (Computer Society) and IAS (Industry Application Society) Bangalore Chapter on 7th Sep 2022.

Procuring Entities floated first Tender in this month

- · All India Institute of Medical Sciences-Guwahati
- National Sports University Manipur
- IIT Mandi iHub and HCI Foundation

Glimpse of Major Workshop During this Month

One-day training for Health Department Officials on eProcurement on 21st October 2022 at Jammu (JKIMPARD). Overview of eProcurement.

Training was attended by 15 Officers/
Officials.

Half day online training on eProcurement on 21st October 2022 organized by Institute of Secretariat Training and Management. Around 42 officials attended the training.

One day training on e-Procurement for Mumbai Metropolitan Region Development Authority MMRDA. 20 department officers attended the training online.

One-Day Training on eProcurement for Bidders of Nagaland Bio Resource Mission Nagaland on 10th October 2022 at NBRM Office, Kohima.

Altogether 11 participants attended the training.

One day training on officers of HP government Departments (HP Police, HP Ayurveda and HP Civil Supplies Corporation) at HIPA, Fairlawns Shimla on 13th October 2022. 15 officers/officials participated this training.

Two days training on eProcurement at Assam
Administrative Staff College, Khanapara, Guwahati-22 on
19th and 20th October 2022. 14 officials attended the training.

One Day Training on eProcurement for National Bank for Agriculture and Rural Development (NABARD), Department officials at National Bank Staff College on 29th Sep 2022. 25 officials attended the training

As part of MDP, "Training on Public Procurement Basic/Advanced" organised by DoE, Min of Finance at Arun Jaitley National Institute of Financial Management, Faridabad, Three trainings were conducted during the month October 2022. Around 185 officials attended the training.

PM Mementos eAuction

The mementos presented to Hon'ble PM Shri Narendra Modi by prominent personalities were auctioned through https://pmmementos.gov.in from 17 th September 2022 to 12 th October 2022. These auctions were carried out successfully for the Fourth consecutive year using eAuction India platform developed by NIC. The platform has the composite feature of image as well as video display of various items. It also has sections for highlighted items, Be the first to Bid, Most Participated etc.



The event witnessed healthy participation and vast coverage in print and social media across the country for all the 1219 items including 47 highlighted items.

The proceeds of auctions are going to a noble cause to 'Namami Gange', a Central government project to clean the River Ganga.



PM Mementos Portal URL

https://pmmementos.gov.in



NIC eProcurement (GePNIC®) Tender Statistics for the Month of October - 2022

NIC eProcurement (GePNIC°) Tender Statistics for the Month of October - 2022												
SI.N o.	State/Organization	Current Financial Year - 2022-23						Cumulative Tenders		Bid Awards 2022-23		
		During the Month (October 2022)		Previous Month (September 2022)		Up to the month 2022-23		since inception		Up to the Month		
		No.	Value (Rs. in crores)	No.	Value (Rs. in crores)	No.	Value (Rs. in crores)	No.	Value (Rs. in crores)	No.	Contract Value (Rs. in crores)	
A	A Central Public Procurement Portal											
1	Defence Establishments	5,877	5,668	7,207	4,692	48,162	35,820	2,22,818	1,41,123	17,294	12,795	
2	Central Govt Organisation	4,885	11,212	5,788	63,863	37,997	1,99,825	10,51,331	36,58,027	4,448	1,24,488	
3	Central CPSEs	3,219	85,252	3,330	32,524	22,701	4,47,668	1,33,059	17,51,017	4,091	43,098	
4	Pradhan Mantri Gram Sadak Yojana	539	2,002	843	2,863	6,425	25,472	1,86,434	5,16,243	1,387	5,24,377	
	SUB TOTAL	14,520	1,04,135	17,168	1,03,942	1,15,285	7,08,786	15,93,642	60,66,409	27,220	7,04,758	
В	B Major Central Public Sector Enterprises & Defence PSUs											
1	Coal India Limited	2,944	16,078	3,270	10,588	19,878	76,897	2,77,566	5,43,403	14,890	59,872	
2	Indian Oil Corp Ltd	1,077	3,811	1,277	10,671	8,243	45,284	1,60,415	3,50,561	3,742	15,391	
3	NTPC	1,025	1,592	1,282	40,776	8,815	1,76,830	70,674	2,88,903	880	10,979	
3	Bharat Heavy Electricals Limited	964	680	1,189	638	8,966	6,110	19,206	14,651	217	330	
4	Defence PSUs #	179	111	228	448	1,857	1,602	26,867	15,922	111	190	
5	Chennai Petroleum Corp Ltd	32	0	58	0	369	2	8,905	371	35	134	
	SUB TOTAL	6,221	22,273	7,304	63,120	48,128	3,06,725	5,63,633	12,13,811	19,875	86,897	

Comprises of Goa Shipyard Ltd, Hindustan Shipyard Ltd, Mishra Dhatu Nigam Ltd, Mazagon Dock Ltd, Bharat Electronics Ltd, Garden Reach Ship Builders and Engineers Ltd.

NIC eProcurement (GePNIC®) Tender Statistics for the Month of October - 2022

NIC eProcurement (GePNIC®) Tender Statistics for the Month of October - 2022 Current Financial Year - 2022-23											
Sl.N o.	State/Organization	During the Month (October 2022)		Previous Month (September 2022)		Up to the month 2022-23		Cumulative Tenders since inception		Bid Awards 2022-23 Up to the Month	
		No.	Value (Rs. in crores)	No.	Value (Rs. in crores)	No.	Value (Rs. in crores)	No.	Value (Rs. in crores)	No.	Contract Value (Rs. in crores)
C) :	C) States & Union Territories										
1	Uttar Pradesh	21,910	16,690	16,543		1,15,631	2,19,252	11,57,914	13,25,841	18,816	
	Kerala	17,393	5,133	7,865		51,554	28,521	7,06,722	2,90,746	27,123	1,40,77,709
	Jammu & Kashmir	16,808		18,806		1,23,532	34,465	4,92,820	1,89,643	292	60
_	Maharashtra	13,997	20,887	13,546		1,10,341	1,33,906	14,01,752	9,12,514	52,583	57,252
_	West Bengal	10,575		26,977		90,869	35,169	7,84,126	3,77,203	33,765	16,154
	Rajasthan	7,311	28,830	8,283		61,458	1,23,774	5,17,840	8,98,937	2,360	
	Tamil Nadu	5,835	6,229	5,308		36,273	32,451	2,89,416	2,87,705	3,901	8,803
	Madhya Pradesh	5,570	ŕ	6,370	· ·	38,887	1,12,536	2,53,307	5,31,002	21,106	
	Haryana	3,363	3,193	4,861		33,411	30,572	3,05,166	2,10,973	15,307	21,50,722
10	Odisha	2,552	4,960	2,993		19,154	30,272	3,93,982	3,62,764	3,042	5,839
11	NCT of Delhi	2,012	1,436	2,447	1,191	16,561	10,954	2,91,415	1,54,939	677	571
12	Punjab	1,714	2,034	2,130	1,859	13,283	23,744	1,86,902	1,25,553	8,726	9,454
13	Uttarakhand	1,367	2,196	1,752	1,252	10,108	9,940	57,460	1,06,735	584	1,225
14	Himachal Pradesh	1,227	3,241	2,103	3,033	10,741	16,814	94,407	74,641	2,969	3,666
15	Ladakh	1,062	465	1,144	481	5,076	2,509	19,293	12,220	145	37
16	Jharkhand	985	4,652	772	2,731	6,520	21,791	79,432	3,30,755	145	1,681
17	Tripura	704	645	968	1,023	5,785	4,639	32,337	26,871	3,511	1,689
18	Chandigarh UT	698	237	970	274	5,130	1,648	82,685	25,756	1,857	915
19	Assam	659	3,070	542	6,549	3,886	35,538	40,078	1,75,054	1,490	12,076
20	Meghalaya	630	570	9	47	691	999	1,338	7,669	21	34
21	Andaman	407	87	328	107	2,306	673	8,139	7,797	206	25
22	Goa	282	159	211	176	2,171	1,916	5,712	7,882	652	1,128
23	Puducherry	135	128	207	103	1,285	1,227	10,771	5,347	665	308
24	Lakshadweep	47	221	33	48	359	1,817	2,056	3,105	16	10
25	Dadra and Nagar	24	200	40	174	308	1,094	5,934	12,064	29	252
26	Daman and Diu	24	120	31	184	289	1,121	2,340	7,932	44	46
27	Manipur	19	103	10	119	142	3,018	2,019	29,041	17	479
28	Arunachal Pradesh	10	128	10	52	180	4,268	773	12,320	19	45
29	Mizoram	5	809	7	801	21	1,827	297	3,099	1	4
30	Nagaland	4	0	5	2	38	152	447	2,618	7	21
31	Sikkim	2	884	5	59	29	1,241	560	5,741	1	582
	Sub Total	1,17,331	1,27,101	1,25,276	1,86,661	7,66,019	9,27,847	72,27,440	65,24,469	2,00,077	1,64,01,499
	GRAND TOTAL	1,38,072	2,53,508	1,49,748	3,53,723	9,29,432	19,43,358	93,84,715	1,38,04,689	2,47,172	1,71,93,154

NIC eProcurement (GePNIC®) Tender Statistics for the Month of October - 2022