





Newsletter

January 2023

Central Public Procurement Portal (CPPP) of Government of India is operational since 2012. It hosts the Government eProcurement System (GePNIC®) developed by National Informatics Centre in close coordination with Department of Expenditure, Ministry of Finance. CPPP provides a single point access to all the tendering information on various procurements made across the country.

It facilitates:

ePublishing - Publishing of tender enquiries, corrigendum & award of contract details.

XML - Facilitates publishing of tender comprehensive information of other eProcurement system.

eProcurement - Facilitated through - GePNIC® implemented in around 709 Central Government Ministries / Departments and Public Sector Units, it is also being rolled out across India in 31 State Government /Union Territories.



In January 2023

Tenders
98.77 Lakh

•—•
Value of Tenders

Cumulative Tenders Since Inception

₹ 146.58 Lakh Cr.

Department Users 4.69 Lakhs

Bidders / Contractors
4 Lakhs

Since Inception



National Informatics Centre A-Block, CGO Complex Lodhi Road, Delhi - 110003 cppp-nic@nic.in

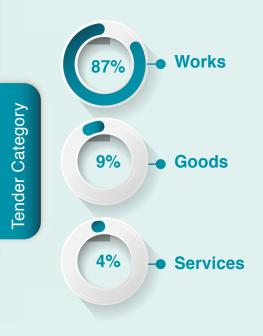


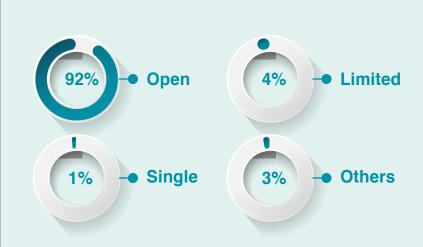
Procurement Policy Division Department of Expenditure Ministry of Finance North Block New Delhi cppp-doe@nic.in



Centralized 24 X 7 Telephonic Help Desk & Email Support 0120-4200462 | 0120-4001002 support-eproc@nic.in

Percentage share of Tender Category / Tender Type

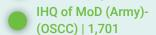




eProcurement / ePublishing / XML Entities during this month















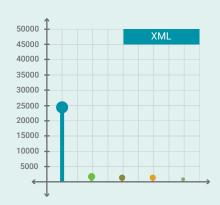






















Monthly Statistics

SMS alert	25,46,472	Support Calls	32,542
Mails alert	33,24,669	Support Mails	5,298
# Tender Cum Auction	751	# People who attended Web Learning	70
# Tender	1,61,353	Award of Contract (AoC)	47,914
# Value of Tenders	₹ 2,06,031.05 Cr.	# Visitors this month	1,66,523
# Payments done through online	2,36,585	Value of payment done through online	₹ 2,263.51 Cr.

Support / Assistance


(https://eprocure.gov.in)

Daily Web Learning (https://eprocure.gov.in/ cppp/trainingdisp) eAuction Mon - Fri (2.30 - 4.30 pm) Wed (2.00 - 5.30 pm) Centralized 24 X 7
Telephonic Help Desk
& eMail Support

0120-4200462 0120-4001002 0120-4001005 support-eproc@nic.in

Highlights

NIC was invited to share the experience on GePNIC® in Procurement for Infrastructure
Development at Global
Procurement Summit
2023, the event was organized on 17th-18th
January 2023 by All India Management
Association (AIMA) along with World Bank and Government of India.



CPPP Newsletter | January 2023

Glimpse of Major Workshop

During this Month

One day training on eProcurement for the officials of IRCON International Limited at IRCON HQ, New Delhi. Around 30 officials attended the training.



Bharat Heavy Electricals Limited MM Heads Meet - 2023 held in Mumbai on January 2023. Ministry of Finance, Department of Expenditure shared New Mechanism/Strategies in Procurement to overcome challenges in Project Manajement. National Informatics Centre shared best practices in eProcurement.

One day training on eProcurement for the official of HP Crop Diversification Promotion Project- funded by the Japan International Co-operation Agency as an Official Development Assistance (JICA- ODA) at Himachal Institute of Public Administration, Fairlawns Shimla on 20/01/2023. 32 number of officials attended the training.



Two days training on eProcurement at Netaji Subhas Administrative Training Institute, Kolkata on 17/01/2023 and 18/01/2023 for Land and Land Reform and Refugee Relief and Rehabilitation Department, Government of West Bengal.38 officials attended the training.

One day training on eProcurement and eAuction for West Bengal Board of Primary Education, West Bengal Board of Secondary Education, Gandhi Memorial Hospital, Kalyani at Jalasampad Bhaban (Ground Floor), Salt Lake, Kolkata on 05/01/2023.



One day training on eProcurement for Addl. Director General of Police Force One, Mumbai Maharashtra on 06/01/2023. 17 department officers attended the training.



One day training on eAuction for Officers of the Joint Director "Directorate of Vocational Education and Training" Mumbai, Maharashtra on 12/01/2023. 11 department officers attended the training.

One day training on eProcurement for Indian Audit & Accounts Department Regional Training Institute, Mumbai, Maharashtra on 25/01/2023. 30 department officers attended the training.



One day training for Urban and local Bodies
Department of Jammu Officials on eProcurement on
03/01/2023 at Jammu (JKIMPARD). Training was
attended by 10 Officers.

One day training for Shri Amarnath ji shrine board of Jammu Officials on eProcurement on 11/01/2023 at Jammu.



As part of MDP, "Training on Public Procurement Basic/Advanced" organised by DoE, Min of Finance at Arun Jaitley National Institute of Financial Management, Faridabad, Three trainings were conducted during the month January 2023. Around 175 officials attended the training.

CPPP Newsletter January 2023



Kerala | 15,989 02

Uttar Pradesh | 13,575

#Tenders

Tamil Nadu | 8,637

Maharashtra | 8,554

Rajasthan | 24,443

Maharashtra | 14,216

Jharkhand | 11,85

Haryana | 11,526

Uttar Pradesh | 11,005

/alue of Tenders (in ₹ Cr.)

NIC eProcurement (GePNIC®) Tender Statistics for the Month of January - 2023

03

04

05

Sl. No		Current Financial Year - 2022-23						Cumulati	C. I.C. T. I		Bid Awards	
	State/Organization	During the Month (January 2023)		Previous Month (December 2022)		Up to the month 2022- 23		Cumulative Tenders since inception		2022-23 Up to the Month		
		No.	Value (Rs. in crores)	No.	Value (Rs. in crores)	No.	Value (Rs. in crores)	No.	Value (Rs. in crores)	No.	Contract Value (Rs. in crores)	
A	Central Public Pro	ocurement I	Portal									
1	Defence Establishments	6,284	4,877	6,667	4,572	67,417	49,494	2,42,073	1,54,797	25,513	18,411	
2	Central Govt Organisation	5,297	21,239	5,619	62,657	54,496	3,80,861	10,67,830	38,39,063	6,685	1,80,075	
3	Central CPSEs	3,497	31,057	3,342	61,900	32,507	6,04,903	1,42,865	19,08,251	5,616	69,110	
4	Pradhan Mantri Gram Sadak Yojana	698	4,648	340	2,035	8,058	34,749	1,88,067	5,25,520	2,136	5,28,207	
	SUB TOTAL	15,776	61,821	15,968	1,31,163	1,62,478	10,70,007	16,40,835	64,27,630	39,950	7,95,804	
В	Major Central Pul	blic Sector	Enterprises :	& Defence	PSUs							
1	Coal India Limited	3,229	2,162	2,625	10,596	28,623	1,03,191	2,86,311	5,69,697	21,201	1,20,488	
2	Indian Oil Corp Ltd	1,206	5,010	1,291	4,949	12,132	59,256	1,64,304	3,64,533	5,143	20,294	
3	Bharat Heavy Electricals Limited	846	731	883	419	11,636	8,017	21,876	16,558	326	590	
4	NTPC	792	220	832	83	11,523	1,95,033	73,382	3,07,106	1,269	12,313	
5	Defence PSUs #	193	122	254	87	2,554	1,955	27,564	16,275	191	219	
6	Chennai Petroleum Corp Ltd	43	8	41	241	496	251	9,032	620	44	156	
	SUB TOTAL	6,309	8,253	5,926	16,375	66,964	3,67,703	5,82,469	12,74,789	28,174	1,54,061	

NIC eProcurement (GePNIC®) Tender Statistics for the Month of January - 2023

	NIC eProcurement (GePNIC®) Tender Statistics for the Month of January - 2023										
	State/Organization	Current Financial Year - 2022-23						Cumulati	ve Tenders	Bid Awards	
SI. No		During the Month (January 2023)		Previous Month (December 2022)		Up to the month 2022- 23		since inception		2022-23 Up to the Month	
		No.	Value (Rs. in crores)	No.	Value (Rs. in crores)	No.	Value (Rs. in crores)	No.	Value (Rs. in crores)	No.	Contract Value (Rs. in crores)
C) S	States & Union Te	rritories									
	West Bengal	50,974	8,333	26,027	12,500	1,89,111	62,718	8,82,368		58,930	22,463
	Kerala	15,989	6,535	19,893	9,296	1,10,443	49,243	7,65,611	3,11,469	51,619	1,41,21,595
3	Uttar Pradesh	13,575	11,005	18,322	18,647	1,76,052	2,70,535	12,18,335	13,77,123	30,741	12,870
4	Tamil Nadu	8,637	10,983	10,088	7,019	66,655	59,011	3,19,798	3,14,265	6,758	14,157
5	Maharashtra	8,554	14,216	17,392	26,695	1,51,529	1,96,353	14,42,940	9,74,962	74,977	89,011
6	Madhya Pradesh	7,732	10,269	6,812	11,102	59,087	1,59,087	2,73,507	5,77,554	30,596	2,34,257
7	Jammu & Kashmir	6,878	2,185	10,316	4,536	1,56,068	45,483	5,25,356	2,00,660	440	467
8	Rajasthan	6,652	24,443	8,066	19,473	83,664	1,89,764	5,40,046	9,64,927	3,199	9,075
9	Haryana	4,249	11,526	4,247	6,068	45,250	53,614	3,17,005	2,34,015	21,499	24,53,246
10	Odisha	3,277	7,422	4,355	5,660	30,746	49,154	4,05,574	3,81,646	5,550	8,901
11	NCT of Delhi	2,378	1,421	2,324	1,048	22,392	13,764	2,97,246	1,57,750	962	686
12	Punjab	2,206	1,431	2,360	1,180	20,111	27,965	1,93,730	1,29,774	11,774	10,897
13	Uttarakhand	1,460	6,309	1,826	3,305	15,129	21,762	62,481	1,18,558	954	1,938
14	Jharkhand	1,442	11,853	1,311	7,392	10,333	50,202	83,245	3,59,166	208	2,692
15	Himachal Pradesh	1,058	749	527	811	12,433	18,480	96,099	76,307	4,046	4,342
16	Assam	978	2,773	2,102	5,777	7,948	49,605	44,140	1,89,121	2,545	20,373
17	Chandigarh UT	846	216	699	202	7,563	2,290	85,118	26,398	3,025	1,179
18	Tripura	727	722	1,501	790	9,238	6,902	35,790	29,133	6,464	3,287
19	Goa	435	1,585	409	302	3,430	4,230	6,971	10,196	1,233	1,547
20	Andaman	417	120	416	154	3,533	1,086	9,366	8,210	365	41
21	Ladakh	356	255	549	345	6,667	3,370	20,884	13,082	361	71
22	Puducherry	200	173	167	164	1,870	1,636	11,356	5,756	1,033	614
23	Arunachal Pradesh	95	153	50	267	359	4,928	952	12,980	29	140
24	Daman and Diu	57	180	61	209	460	1,613	2,511	8,424	52	47
25	Dadra and Nagar Haveli	26	62	42	365	420	1,642	6,046	12,612	54	299
26	Manipur	24	138	24	615	212	5,284	2,089	31,308	24	578
27	Lakshadweep	22	47	55	162	481	2,171	2,178	3,459	17	10
28	Meghalaya	15	801	13	817	753	2,935	1,400	9,606	36	256
29	Sikkim	4	41	6	174	43	1,526	574	6,025	2	591
30	Nagaland	4	0	3	265	52	418	461	2,883	13	28
31	Mizoram	1	10	7	24	31	1,862	307	3,134	2	22
	Sub Total	1,39,268	1,35,957	1,39,970	1,45,363	11,92,063	13,58,632	76,53,484	69,55,254	3,17,508	1,70,15,678
G	RAND TOTAL	1,61,353	2,06,031	1,61,864	2,92,902	14,21,505	27,96,343	98,76,788	1,46,57,674	3,85,632	1,79,65,543