

Central Public Procurement Portal (CPPP) of Government of India is operational since 2012. It hosts the Government eProcurement System (GePNIC®) developed by National Informatics Centre in close coordination with Department of Expenditure, Ministry of Finance. CPPP provides a single point access to all the tendering information on various procurements made across the country.

various procurements made across the country. It facilitates

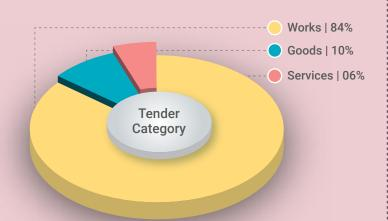


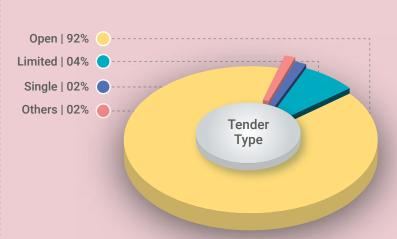
implemented in around 700 + Central Government Ministries / Departments and Public Sector Units, it is also being rolled out across India in 31 State Government/ Union Territories.

National Informatics Centre, A-Block, CGO Complex, Lodhi Road, Delhi - 110 003 cppp-nic@nic.in Procurement Policy Division,
Department of Expenditure, Ministry of Finance,
North Block, New Delhi
cppp-doe@nic.in

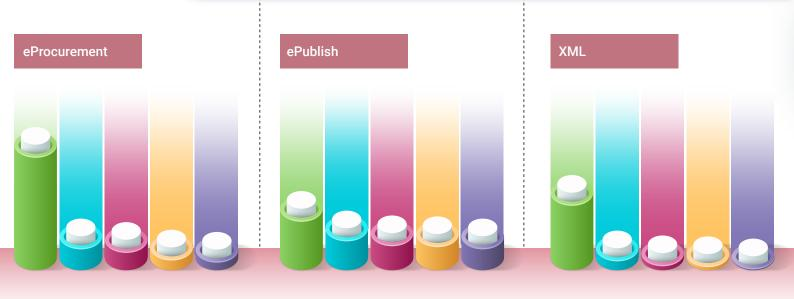
Centralized 24 X 7 Telephonic Help Desk & eMail Support 0120-4200462 | 0120-4001002 support-eproc@nic.in

Percentage share of Tender Category / Tender Type for GePNIC[©]





Top five eProcurement / ePublishing / XML Entities for this Month for CPPP





IHQ of MoD (Army)-(OSCC) | 956

NTPC Ltd.| 838

BSNL | 730

DG, BSF, MHA | 491

- MPPGCL | 232
- IRCTC Ltd. | 139
- Container Corporation of India Limited | 109
- Department of Fertilisers | 106
- Department of Defence Production | 104

- Ministry of Railways | 29,985
- CPWD | 2,806
- A LIDOL I COO
- HPCL | 603
- HAL | 347
- BPCL | 316

Monthly Statistics and Support / Assistance (https://eprocure.gov.in)

# SMS Sent	25,20,283				
# Mails Sent	33,45,479				
# Tender	1,68,386				
# Value of Tenders	₹ 2,58,415Cr.				
Award of Contract (AoC)	60,435				
No. of Payments done through online	2,50,605				
Value of payment done through online	₹ 2,061.66 Cr.				
# Visitors this month	89,879				
# Department Users up to the month	4,81,824				
# Bidders/ Contractors up to the month	6,00,000				

Mon – Fri (2.30- 4.30 PM) http://webcon.nic.in/					
0120-4200462 0120-4001002 0120-4001005 support-eproc@nic.in					
25,037					
5,225					
751					
94					

Joined this month

Chaudhary Mahadeo Prasad (C.M.P)

Degree College - Prayagraj

Ministry of Education

National Institute of Technology Kurukshetra

Ministry of Education

Indian Institute of Management Bangalore

Ministry of Education

Gliders India Limited
Ministry of Defence

Atomic Energy Education Society

Department of Atomic Energy

Fishery Survey of India

Ministry of Fisheries, Animal Husbandry

and Dairying

Procuring entities floated first tender in this month

Indian Institute of Information
Technology - Sri City Chittoor
Ministry of Education

Indian institute of Technology - Dharwad

Ministry of Education

University Grants Commission Ministry of Education

Gliders India Limited

Ministry of Defence

Glimpse of Major Workshops during this month



Three day training on eProcurement for Indian Institute Management Bengaluru from 24th May 2023 to 26th May 2023 at IIM Bengaluru. Training was attended by 15 Officers.

One day online training on eProcurement for various organizations such as Jhabua Power Limited, Gliders India Limited, National Institute Of Technology Silchar, Atomic Energy Education Society, Indian Institute Of Management Bangalore, Indian Institute of Information Technology, Design and Manufacturing, Kancheepuram, Indian Institute of Information Technology Guwahati, Indian Institute of Technology Hyderabad, Jawaharlal Nehru University and Advanced Weapons and Equipment India Limited on 25th May 2023.

One Day Training on eProcurement for the officials of Micro, Small & Medium Enterprises, Government of West Bengal at NSATI, Saltlake, Kolkata on 12th May 2023, Total 23 officials attended the training.





One day training on eProcurement for Panchayats from the Rural Development Department of Jammu on 6th May 2023. Training was attended by 25 Officers.

One day training for Excise Department of Jammu Officials on eProcurement on 16th May 2023 at Excise and Taxation Complex Rail Head Complex, Panama Chowk Jammu.



As part of MDP, "Training on Public Procurement Basic/Advanced" organised by DoE, Min of Finance at Arun Jaitley National Institute of Financial Management, Faridabad, Four trainings were conducted during the month May 2023. Around 175 officials attended the training.

One Day Online Training on eProcurement for various Department Officials under Govt Of Goa on 25th May 2023 at ITG, Altinho, Panaji.

Half day training on eAuction for the officials of Delhi Super Bazar on 24th May 2023.

Five days training on eProcurement from 22nd May to 26th May 2023 for Department of Lakshadweep Public Works Department, Directorate of Panchayath and Department of Tourism at Lakshadweep.

Top 5 States/UTs for this month

West Bengal | 33,008 • 01 • Rajasthan | ₹ 42,169 Cr.

Maharashtra | 18,639 • 02 • Maharashtra | ₹ 31,561 Cr.

Uttar Pradesh | 15,190 • 03 • Madhya Pradesh | ₹ 16,917 Cr.

Tamil Nadu | 14,391 • 04 • Uttar Pradesh | ₹ 16,865 Cr.

Rajasthan | 11,335 • 05 • West Bengal | ₹ 11,964 Cr.

Important Information Related to GFR

Amendment in General Financial Rules, 2017

Rule 171(i) Regarding Performance Security

For more details click here

Sl. No	State/Organization	Current Financial Year - 2023-24						Cumulativ	Cumulative Tenders		Bid Awards	
		During the Month (May 2023)		Previous Month (April 2023)		Up to the month 2023- 24		since inception		2023-24 Up to the Month		
		No.	Value (Rs. in crores)	No.	Value (Rs. in crores)	No.	Value (Rs. in crores)	No.	Value (Rs. in crores)	No.	Contract Value (Rs. in crores)	
A	Central Public Pro	curement I	Portal									
	Defence Establishments	7,978	5,715	4,630	5,017	12,608	10,732	2,64,981	1,78,930	2,982	2,452	
	Central Govt Organisation	4,407	18,111	3,305	8,268	7,712	26,379	10,85,321	39,48,794	1,074	55,949	
	Central CPSEs	2,937	41,014	2,256	25,373	5,193	66,388	1,55,654	20,27,078	1,247	45,597	
	Pradhan Mantri Gram Sadak Yojana	1,037	3,097	906	3,912	1,943	7,008	1,91,272	5,41,083	196	1,436	
	SUB TOTAL	16,359	67,938	11,097	42,570	27,456	1,10,508	16,97,228	66,95,885	5,499	1,05,434	
В	Major Central Pul	blic Sector l	Enterprises	& Defence	PSUs							
1	Coal India Limited	2,458	3,183	1,185	4,430	3,643	7,613	2,97,536	5,84,947	4,910	11,087	
2	Indian Oil Corp Ltd	1,030	6,075	899	9,218	1,929	15,294	1,68,616	3,95,068	1,002	5,444	
3	Bharat Heavy Electricals Limited	938	484	632	604	1,570	1,088	25,081	19,887	41	101	
	NTPC	882	4,117	735	1,615	1,617	5,732	76,548	3,16,445	148	266	
	Defence PSUs #	190	316	136	434	326	750	28,313	17,521	87	85	
6	Chennai Petroleum Corp Ltd	41	9	37	1	78	10	9,177	631	3	2	
	SUB TOTAL	5,539	14,184	3,624	16,302	9,163	30,487	6,05,271	13,34,498	6,191	16,984	

	NIC eProcurement (GePNIC°) Tender Statistics for the Month of May - 2023											
SI. No	State/Organization	Current Financial Year - 2023-24						Cumulativ	Completive Tenders Bid Awards			
		During the Month (May 2023)		Previous Month (April 2023)		Up to the month 2023- 24		Cumulative Tenders since inception		2023-24 Up to the Month		
		No.	Value (Rs. in crores)	No.	Value (Rs. in crores)	No.	Value (Rs. in crores)	No.	Value (Rs. in crores)	No.	Contract Value (Rs. in crores)	
C) States & Union Territories												
_1	West Bengal	33,008	11,964	48,290	15,485	81,298	27,449	10,57,064	5,50,859	34,854	23,945	
2	Maharashtra	18,639	31,561	15,128	15,920	33,767	47,481	15,12,982	10,90,115	14,247	17,829	
3	Uttar Pradesh	15,190	16,865	16,935	33,541	32,125	50,406	12,97,262	14,69,787	5,592	3,894	
4	Tamil Nadu	14,391	10,985	11,384	8,469	25,775	19,454	3,60,698	3,49,269	1,102	3,788	
5	Rajasthan	11,335	42,169	9,297	16,952	20,632	59,121	5,80,417	10,51,870	492	4,616	
6	Madhya Pradesh	9,680	16,917	8,155	12,689	17,835	29,606	3,10,411	6,60,228	5,927	21,196	
7	Jammu & Kashmir	9,334	2,789	4,072	1,974	13,406	4,762	5,52,091	2,09,980	56	28	
8	Haryana	9,040	7,736	7,738	5,940	16,778	13,676	3,48,390	2,63,240	8,103	6,135	
9	Kerala	7,248	5,582	5,693	9,413	12,941	14,995	8,04,814	3,46,262	14,170	6,123	
10	Punjab	3,639	9,586	2,306	1,179	5,945	10,765	2,06,188	1,50,587	3,301	3,855	
11	Odisha	3,386	3,096	3,281	4,437	6,667	7,533	4,17,856	4,01,627	2,224	2,271	
12	NCT of Delhi	2,139	1,787	1,228	1,225	3,367	3,011	3,06,145	1,64,175	102	70	
13	Himachal Pradesh	2,007	2,766	1,187	2,787	3,194	5,553	1,04,843	84,207	1,078	619	
14	Jharkhand	1,880	3,650	2,435	8,152	4,315	11,803	91,327	3,81,296	43	441	
15	Uttarakhand	1,243	3,167	1,191	2,488	2,434	5,654	67,756	1,29,856	661	939	
16	Tripura	990	740	471	231	1,461	970	37,828	30,473	853	332	
17	Chandigarh UT	868	885	797	774	1,665	1,660	88,740	29,680	1,106	563	
18	Ladakh	777	470	509	383	1,286	852	22,937	14,513	76	21	
19	Goa	527	749	427	466	954	1,215	8,989	12,371	367	213	
20		469	1,104	644	2,569	1,113	3,673	46,947	2,01,461	1,475	3,779	
	Andaman	246	196		180					31		
22	Puducherry	242	132	133	69	375	202	12,222	6,115	172	105	
23	Dadra and Nagar Haveli	64	256	56	234	120	490	6,261	13,404	21	68	
24	Daman and Diu	57	95	48	105	105	200	2,726	8,836	3	2	
25	Lakshadweep	28	3	31	6	59	9	2,343	3,497	0	0	
26		20	602	3	51	23	652	611	6,967	0	0	
27	Arunachal Pradesh	15	32	8	57	23	88	1,115	13,725	11	14	
	Manipur	12	360	18	433	30	793	2,248	32,588	0	0	
29		7	12	2	0	9	12	476	2,896	0	0	
31	Meghalaya Mizoram	3	38	7	487 17	11	487 55	1,414 329	10,153 3,384	3	46 77	
-31	Sub Total	1,46,488	1,76,293	1,41,758	1,46,711	2,88,246	3,23,004	82,64,124	77,02,346	96,071	1,00,992	
G	RAND TOTAL	1,68,386	2,58,415	1,56,479	2,05,583	3,24,865	4,63,998	1,05,66,623	1,57,32,729	1,07,761	2,23,409	