

GPPP Newsletter

July 2023

Central Public Procurement Portal (CPPP)

CPPP of Government of India is operational since 2012. It hosts the Government eProcurement System (GePNIC®) developed by National Informatics Centre in close coordination with Department of Expenditure, Ministry of Finance. CPPP provides a single point access to all the tendering information on various procurements made across the country.

#Tenders 1.74 Lakh #Value ₹1.92 Lakh Cr.

In July 2023



Cumulative Since Inception

#Department Users 4.97 Lakhs #Bidders/Contractors 6 Lakhs

Since Inception

It Facilitates:

ePublishing: Publishing of tender enquiries, corrigendum & award of contract details.

eProcurement: Facilitated through - GePNIC® implemented in around 700+ Central Government Ministries/Departments and Public Sector Units, it is also being rolled out across India in 31 State Government/ Union Territories.

XML: Facilitates publishing of tender comprehensive informationmof other eProcurement System.

National Informatics Centre, A-Block, CGO Complex, Lodhi Road, Delhi - 110 003 cppp-nic@nic.in Procurement Policy Division, Department of Expenditure, Ministry of Finance, North Block, New Delhi cppp-doe@nic.in

Centralized 24 X 7 Telephonic Help Desk & eMail Support 0120-4200462 | 0120-4001002 support-eproc@nic.in

Important Information

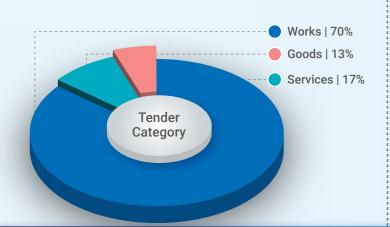
Letter of Intent/Letter of Acceptance (LoI/LoA) - A new feature is introduced

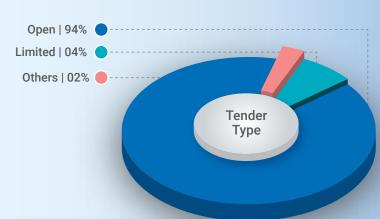
Tender Inviting Authority can issue a Letter of Intent once the tender is finalized asking for online acceptance of the contract from the winning bidder. Bidder has a provision to reply to this. Subsiquently Letter of Award is issued.

Features:

It is a configurable feature. | Alert Mechanism | Time period can be decided by TIA | Accept/Reject/Re-submit the reply of Bidder.

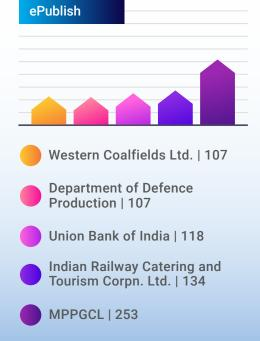
Percentage share of Tender Category / Tender Type for GePNIC[©] (Value of Tenders)

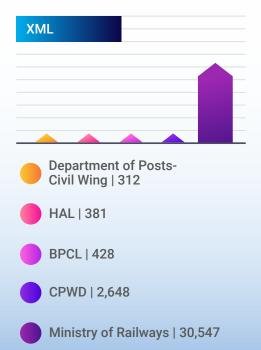




Top five eProcurement / ePublishing / XML Entities for this Month for CPPP (No. of Tenders)







Monthly Statistics and Support / Assistance (https://eprocure.gov.in)

# SMS Alert	26,11,923				
# Mails Alert	33,73,996				
# Tender	1,74,267				
# Value of Tenders	₹ 1,91,829 Cr.				
Award of Contract (AoC)	60,224				
No. of Payments done through online	2,22,356				
Value of payment done through online	₹1,619.78 Cr.				
# Visitors this month	2,92,799				
# Department Users up to the month	4,96,903				
# Bidders/Contractors up to the month	6,00,000				

Daily Web Learning (eprocure.gov.in)	Mon – Fri (2.30- 4.30 PM) http://webcon.nic.in/
Centralized 24 X 7 Telephonic Help Desk & eMail Support	0120-4200462 0120-4001002 0120-4001005 support-eproc@nic.in
# Calls attended by helpdesk	28,552
# Mails handled by helpdesk	5,561
# Tender Cum Auction	807
# Web Learning Participants	132

Procuring Entities floated first tender in this month

and Family Welfare

Indian Institute of Information
Technology Design and
Manufacturing, Kancheepuram

Ministry of Education

Ministry of Education

HITES

Ministry of Health

Advanced Weapons and Equipment India Ltd.,
Aweil

Ministry of Defence

HITES

Jhabua Power Ltd.

Ministry of Power

Glimpse of Major Workshops during this month

One Day Training on e-Procurement for official of the Chief Engineer (Mechanical) Department Nagaland on 19th July 2023 at NIC Nagaland State Centre, Kohima.





Two day training on eProcurement for ONGC Tripura Power Company Limited on 13th and 14th July 2023.

One day online training on eProcurement for various newly onboarded organizations on 26th July 2023. More than 100 participants attended the training online.

As part of MDP, "Training on Public Procurement Basic/Advanced" organised by DoE, Min of Finance at Arun Jaitley National Institute of Financial Management, Faridabad, Four trainings were conducted during the month July 2023. Around 250 officials attended the training.



A one day training session for various Departments/Organizations Officials under Govt of Goa on 24th July 2023 at ITG, Altinho, Panaji, Goa.

One day training to bidders in coordination with Tamil Nadu Rubber Corporation on 6th July 2023 at Revenue Hall, District Collectorate, Nagercoil. Around 43 participants attended the training.



One day training on eProcurement on 12th of July 2023 at GCW Gandhi Nagar Women College of Jammu. Training was attended by 36 Officers.



One day training for the officials of AD Panchayats Officials, Tenkasi District, Tamil Nadu on 11th Jul 2023 at JP College of Engineering, Ayikudi. Around 126 Participants attended the Training.

Three day training on eProcurement for Tamil Nadu Transmission Corporation Limited from 18th to 20th July 2023. Around 60 participants have attended the training.





Two day training on eProcurement for the officials of Agriculture Department, Police Department, Bharathiyar University and National Health Mission, Tamil Nadu on 12th and 13th of July 2023. Around 120 participants have attended the training.

One days training on eProcurement for Municipal Corporation of Greater Mumbai on 12th July 2023. 45 department officers attended the training.





One day training on eProcurement for officials of "Functionalities in e-procurement web portal" at Regional Training Institute, Kolkata (RTI, Kolkata) held on 20th july 2023. Total 11 officials attended the training.

One day training on new features of GePNIC® for the officials of NHPC Limited on 21st July 2023 at NHPC, HO Faridabad.

Top 5 States/UTs for this month



			Curi	rent Financ	ial Year - 20	G 1.4		Bio	d Awards		
Sl. No	State/Organization	During the Month Prev			s Month 2023)	Up to the	Since		ve Tenders aception	2023-24 Up to the Month	
		No.	Value (Rs. in crores)	No.	Value (Rs. in crores)	No.	Value (Rs. in crores)	No.	Value (Rs. in crores)	No.	Contract Valu (Rs. in crores)
\	Central Public Procurement Portal										
1	Defence Establishments	4,363	3,149	7,932	5,524	24,903	19,406	2,77,276	1,87,604	9,206	7,20
2	Central Govt Organisation	4,314	17,935	4,092	71,473	16,118	1,15,787	10,93,727	40,38,202	2,073	1,15,22
3	Central CPSEs	3,388	28,238	3,720	31,075	12,301	1,25,700	1,62,762	20,86,390	2,721	65,01
4	Pradhan Mantri Gram Sadak Yojana	1,194	4,206	643	2,459	3,780	13,673	1,93,109	5,47,748	554	4,35
	SUB TOTAL	13,259	53,527	16,387	1,10,531	57,102	2,74,566	17,26,874	68,59,943	14,554	1,91,80
3	Major Central Pul	blic Sector 1	Enterprises	& Defence	PSUs						
1	Coal India Limited	2,016	2,490	2,192	640	7,851	10,743	3,01,744	5,88,077	8,707	16,12
2	Indian Oil Corp Ltd	1,222	5,226	1,168	7,366	4,319	27,885	1,71,006	4,07,659	1,790	9,99
	Bharat Heavy Electricals Limited	901	1,799	998	778	3,469	3,666	26,980	22,465	97	14
4	NTPC	705	175	740	500	3,062	6,407	77,993	3,17,120	310	75
5	Defence PSUs #	142	49	167	1,487	635	2,286	28,622	19,057	108	10
6	Chennai Petroleum Corp Ltd	42	3	31	0	151	13	9,250	634	12	12
	SUB TOTAL	5,028	9,743	5,296	10,771	19,487	51,000	6,15,595	13,55,012	11,024	27,24

No.	NIC eProcurement (GePNIC°) Tender Statistics for the Month of July - 2023											
State Organization		State/Organization	Current Financial Year - 2023-24						Consoletive Tendens		Bid Awards	
No.			S					-				
Designation Company			No.	`	No.	· · · · · · · · · · · · · · · · · · ·	No.		No.		No.	Contract Value (Rs. in crores)
Color Colo	C		erritories									
3 Maharashtra 16,486 16,665 18,124 17,359 68,377 81,505 15,47,592 11,24,139 31,148 51, 4 West Bengal 16,478 10,212 16,015 7,190 1,13,791 44,851 10,89,557 5,68,260 55,125 52, 52 Uttar Pradesh 13,707 10,222 16,190 34,597 62,022 95,224 13,27,159 15,14,606 15,671 92, 6 Rajastham 12,867 27,103 14,763 32,223 48,262 1,18,447 6,08,047 11,11,197 1,114 6,08,047 14,141,197 1,114 6,08,047 14,141,197 1,114 6,08,047 14,143,048 13,020 8,601 26,963 34,531 69,598 3,27,107 7,00,220 22,956 35,509 14,000 3,000 3,000 3,000 3,000 3,000 3,000 3,000 3,000 3,000 3,000 3,000 3,000 3,000 3,000 3,000 3,000 3,000 3,000 3,000 3,000 3,000 3,000 3,000 3,000 3,000 3,000 3,000 3,000 3,000 3,000 3,000 3,000 3,000 3,000 3,000 3,000 3,000 3,000 3,000 3,000 3,000 3,000 3,000 3,000 3,000 3,000 3,000 3,000 3,000 3,000 3,000 3,000 3,000 3,000 3,000 3,000 3,000 3,000 3,000 3,000 3,000 3,000 3,000 3,000 3,000 3,000 3,000 3,000 3,000 3,000 3,000 3,000 3,000 3,000 3,000 3,000 3,000 3,000 3,000 3,000 3,000 3,000 3,000 3,000 3,000 3,000 3,000 3,000 3,000 3,000 3,000 3,000 3,000 3,000 3,000 3,000 3,000 3,000 3,000 3,000 3,000 3,000 3,000 3,000 3,000 3,000 3,000 3,000 3,000 3,000 3,000 3,000 3,000 3,000 3,000 3,000 3,000 3,000 3,000 3,000 3,000 3,000 3,000 3,000 3,000 3,000 3,000 3,000 3,000 3,000 3,000 3,000 3,000 3,000 3,000 3,000 3,000 3,000 3,000 3,000 3,000 3,000 3,000 3,000 3,000 3,000 3,000 3,000 3,000 3,000 3,000 3,000 3,000 3,000 3,000 3,000 3,000 3,000 3,000 3,000 3,000 3,000 3,000 3,000 3,000 3,000 3,000 3,000 3,000 3,000 3,000 3,000 3,000 3,000 3,000 3,000 3,000 3,000 3,000	1		32,179	2,881	29,259	3,183	74,844	10,827	6,13,529	2,16,044	215	68
West Bengal 16,478 10,212 16,015 7,190 1,13,791 44,851 10,89,557 5,68,260 55,125 52, 55 Uttar Pradesh 13,707 10,222 16,190 34,597 62,022 95,224 13,27,159 15,14,606 15,671 9, 68,241 12,867 27,103 14,763 32,223 48,262 1,18,444 6,08,047 11,11,197 1,114 6,08 10,6624 7,735 8,383 4,706 31,948 27,435 8,23,821 5,58,703 24,340 11, 8 Madhya Pradesh 8,095 13,029 8,601 26,963 34,531 69,598 3,27,107 7,00,220 22,956 35, 19 10 0.0disha 3,276 7,681 2,669 5,592 12,612 20,807 4,23,801 4,1490 5,238 6, 11 10,000 2,742 2,240 11,185 14,604 2,11,428 1,54,426 6,091 5, 12 12,000 13,000 1,756 1,304 2,235 1,093 7,358 5,409 3,10,136 1,66,573 211 13 11,000 1,000 1,000 1,000 1,000 1,000 1,000 1,000 1,000 1,000 1,000 1,000 1,000 1,000 1,000 1,000 1,000 1,000 1,000 1,000 1,000 1,000 1,000 1,000 1,000 1,000 1,000 1,000 1,000 1,000 1,000 1,000 1,000 1,000 1,000 1,000 1,000 1,000 1,000 1,000 1,000 1,000 1,000 1,000 1,000 1,000 1,000 1,000 1,000 1,000 1,000 1,000 1,000 1,000 1,000 1,000 1,000 1,000 1,000 1,000 1,000 1,000 1,000 1,000 1,000 1,000 1,000 1,000 1,000 1,000 1,000 1,000 1,000 1,000 1,000 1,000 1,000 1,000 1,000 1,000 1,000 1,000 1,000 1,000 1,000 1,000 1,000 1,000 1,000 1,000 1,000 1,000 1,000 1,000 1,000 1,000 1,000 1,000 1,000 1,000 1,000 1,000 1,000 1,000 1,000 1,000 1,000 1,000 1,000 1,000 1,000 1,000 1,000 1,000 1,000 1,000 1,000 1,000 1,000 1,000 1,000 1,000 1,000 1,000 1,000 1,000 1,000 1,000 1,000 1,000 1,000 1,000 1,000 1,000 1,000 1,000 1,000 1,000 1,000 1,000 1,000 1,000 1,000 1,000 1,000 1,000 1,000 1,000 1,000 1,000 1,000 1,000 1,000 1,000 1,000 1,	2	Tamil Nadu	23,351	11,307	14,351	23,387	63,477	54,148	3,98,400	3,83,963	6,689	15,316
Sutar Pradesh	3	Maharashtra	16,486	16,665	18,124	17,359	68,377	81,505	15,47,592	11,24,139	31,148	51,345
6 Rajasthan 12,867 27,103 14,763 32,223 48,262 1,18,447 6,08,047 11,11,197 1,114 6,0 7 Kerala 10,624 7,735 8,383 4,706 31,948 27,435 5,23,821 3,58,703 24,340 11, 8 Madhya Pradesh 8,095 13,029 8,601 26,963 34,531 60,598 3,27,107 7,00,220 22,956 35,5 9 Haryana 6,354 4,544 7,831 6,213 30,963 24,433 3,62,575 2,733,996 15,164 9, 10 Odisha 3,276 7,681 2,669 5,592 12,612 20,807 4,23,801 4,14,900 5,238 6, 11 Punjab 2,498 1,600 2,742 2,240 11,185 14,604 2,11,428 1,54,226 6,091 5,238 12 NCT of Delhi 1,756 1,304 2,235 1,093 7,358 5,409 3,10,136 1,66,573 211 13 Himachal Pradesh 1,633 <td>4</td> <td>West Bengal</td> <td>16,478</td> <td>10,212</td> <td>16,015</td> <td>7,190</td> <td>1,13,791</td> <td>44,851</td> <td>10,89,557</td> <td>5,68,260</td> <td>55,125</td> <td>52,110</td>	4	West Bengal	16,478	10,212	16,015	7,190	1,13,791	44,851	10,89,557	5,68,260	55,125	52,110
7 Karala 10,624 7,735 8,383 4,706 31,948 27,435 8,23,821 3,58,703 24,340 11,8 8 Madhya Pradesh 8,095 13,029 8,601 26,963 34,531 69,598 3,27,107 7,00,220 22,956 35,5 9 Haryana 6,354 4,544 7,831 6,213 30,963 24,433 3,62,575 2,73,996 15,164 9, 10 Odisha 3,276 7,681 2,669 5,592 12,612 20,807 4,23,801 4,14,900 5,238 6, 11 Punjab 2,498 1,600 2,742 2,240 11,185 14,604 2,114,28 1,54,226 6,091 5, 12 NCT of Delhi 1,756 1,304 2,235 1,093 7,358 5,409 3,10,136 1,66,573 211 13 Himachal Pradesh 1,633 946 1,794 2,500 6,621 8,998 1,08,270 87,652 2,454 1, 14 Jharkhand 1,196 3	5	Uttar Pradesh	13,707	10,222	16,190	34,597	62,022	95,224	13,27,159	15,14,606	15,671	9,259
8 Madhya Pradesh 8,095 13,029 8,601 26,963 34,531 69,598 3,27,107 7,00,220 22,956 35, 9 Haryana 6,354 4,544 7,831 6,213 30,963 24,433 3,62,575 2,73,996 15,164 9, 00 disha 3,276 7,681 2,669 5,592 12,612 20,807 4,23,801 4,14,900 5,238 6, 11 Punjab 2,498 1,600 2,742 2,240 11,185 14,604 2,11,428 1,54,426 6,091 5, 12 NCT of Delhi 1,756 13,04 2,235 1,093 7,358 5,409 3,10,136 1,66,573 211 13 Himachal Pradesh 1,633 946 1,794 2,500 6,621 8,998 1,08,270 87,652 2,454 1, 14 Jharkhand 1,196 3,804 1,455 3,198 6,966 18,805 93,978 3,88,299 150 33, 15 Utarakhand 1,195 3,440 1,206 1,002 4,835 10,096 70,157 1,34,298 2,054 2, 16 Chandigarh UT 82,6 615 945 458 3,436 2,732 90,511 30,753 1,841 17 Tripura 758 479 742 476 2,961 1,926 39,328 31,428 1,906 18 Assam 722 1,723 548 2,048 2,383 7,444 48,217 2,05,232 2,560 6,19 Ladakh 673 248 631 382 2,590 1,483 24,241 15,143 107 107 107 107 107 107 107 107 107 107	6	Rajasthan	12,867	27,103	14,763	32,223	48,262	1,18,447	6,08,047	11,11,197	1,114	6,055
9 Haryana 6,354 4,544 7,831 6,213 30,963 24,433 3,62,575 2,73,996 15,164 9, 10 Odisha 3,276 7,681 2,669 5,592 12,612 20,807 4,23,801 4,14,900 5,238 6, 11 Punjab 2,498 1,600 2,742 2,240 11,185 14,604 2,11,428 1,54,426 6,091 5, 12 NCT of Delhi 1,756 1,304 2,235 1,093 7,358 5,409 3,10,136 1,66,573 211 13 Himachal Pradesh 1,633 946 1,794 2,500 6,621 8,998 1,08,270 87,652 2,454 1, 14 Jharkhand 1,196 3,804 1,455 3,198 6,966 18,800 93,978 3,88,299 1,50 3, 15 Uttarakhand 1,195 3,440 1,206 1,002 4,835 10,096 70,157 1,34,298 2,054 2, 16 Chandigarh UT 826 615 945 458 3,436 2,732 90,511 30,753 1,841 17 Tripura 758 479 742 476 2,961 1,926 39,328 31,428 1,906 18 Assam 722 1,723 548 2,048 2,383 7,444 48,217 2,05,232 2,560 6,19 Ladakh 673 248 631 382 2,590 1,483 24,241 15,143 107 20 Goa 483 417 644 1,232 2,081 2,864 10,116 14,021 865 12 Andaman 340 300 273 108 1,141 784 11,307 9,333 70 122 Puducherry 235 125 307 177 917 504 12,764 6,417 370 124 Haveli 24 Haveli 3 1,894 48 69 140 268 2,424 3,756 1 24 Haveli 24 Haveli 29 508 37 281 89 876 1,181 14,513 15 126 Arganan Angaar 56 352 39 362 215 1,204 6,356 14,117 32 128 Meghalaya 15 80 6 12 32 578 1,435 10,245 8 29 Sikkim 7 328 8 204 38 1,184 626 7,499 0 30 Mizoram 7 67 3 328 8 204 38 1,184 626 7,499 0 30 Mizoram 7 67 3 328 8 204 38 1,184 626 7,499 0 30 Mizoram 7 7 67 3 328 8 204 38 1,184 626 7,499 0 30 Mizoram 7 7 67 3 328 8 204 38 1,184 626 7,499 0 30 Mizoram 7 7 67 3 326 15 1,483 39 3,478 8 31 Nagaland 2 0 0 0 0 11 12 478 2,896 1	7	Kerala	10,624	7,735	8,383	4,706	31,948	27,435	8,23,821	3,58,703	24,340	11,568
10 Odisha 3,276 7,681 2,669 5,592 12,612 20,807 4,23,801 4,14,900 5,238 6,	8	Madhya Pradesh	8,095	13,029	8,601	26,963	34,531	69,598	3,27,107	7,00,220	22,956	35,903
Punjab	9	Haryana	6,354	4,544	7,831	6,213	30,963	24,433	3,62,575	2,73,996	15,164	9,490
12 NCT of Delhi	10	Odisha	3,276	7,681	2,669	5,592	12,612	20,807	4,23,801	4,14,900	5,238	6,106
Himachal Pradesh	11	Punjab	2,498	1,600	2,742	2,240	11,185	14,604	2,11,428	1,54,426	6,091	5,261
14 Jharkhand 1,196 3,804 1,455 3,198 6,966 18,805 93,978 3,88,299 150 3,15 15 Uttarakhand 1,195 3,440 1,206 1,002 4,835 10,096 70,157 1,34,298 2,054 2,21 16 Chandigarh UT 826 615 945 458 3,436 2,732 90,511 30,753 1,841 17 Tripura 758 479 742 476 2,961 1,926 39,328 31,428 1,906 18 Assam 722 1,723 548 2,048 2,383 7,444 48,217 2,05,232 2,560 6,6 19 Ladakh 673 248 631 382 2,590 1,483 24,241 15,143 107 20 Goa 483 417 644 1,232 2,081 2,864 10,116 14,021 865 21 Andaman 340 300 273 108 1,141 784 11,307 9,333	12	NCT of Delhi	1,756	1,304	2,235	1,093	7,358	5,409	3,10,136	1,66,573	211	102
15 Uttarakhand	13	Himachal Pradesh	1,633	946	1,794	2,500	6,621	8,998	1,08,270	87,652	2,454	1,559
16 Chandigarh UT 826 615 945 458 3,436 2,732 90,511 30,753 1,841 17 Tripura 758 479 742 476 2,961 1,926 39,328 31,428 1,906 18 Assam 722 1,723 548 2,048 2,383 7,444 48,217 2,05,232 2,560 6,0 19 Ladakh 673 248 631 382 2,590 1,483 24,241 15,143 107 20 Goa 483 417 644 1,232 2,081 2,864 10,116 14,021 865 21 Andaman 340 300 273 108 1,141 784 11,307 9,333 70 22 Puducherry 235 125 307 177 917 504 12,764 6,417 370 23 Daman and Diu 79 358 71 207 255 766 2,876 9,402 10 24 Haveli 194	14	Jharkhand	1,196	3,804	1,455	3,198	6,966	18,805	93,978	3,88,299	150	3,918
17 Tripura 758 479 742 476 2,961 1,926 39,328 31,428 1,906 18 Assam 722 1,723 548 2,048 2,383 7,444 48,217 2,052,32 2,560 6,3 19 Ladakh 673 248 631 382 2,590 1,483 24,241 15,143 107 20 Goa 483 417 644 1,232 2,081 2,864 10,116 14,021 865 21 Andaman 340 300 273 108 1,141 784 11,307 9,333 70 22 Puducherry 235 125 307 177 917 504 12,764 6,417 370 23 23 Daman and Diu 79 358 71 207 255 766 2,876 9,402 10 24 Haveli 33 189 48 69 140 268 2,424 3,756 1 26 Arunachal Pradesh	15	Uttarakhand	1,195	3,440	1,206	1,002	4,835	10,096	70,157	1,34,298	2,054	2,539
18 Assam 722 1,723 548 2,048 2,383 7,444 48,217 2,05,232 2,560 6,36 19 Ladakh 673 248 631 382 2,590 1,483 24,241 15,143 107 20 Goa 483 417 644 1,232 2,081 2,864 10,116 14,021 865 21 Andaman 340 300 273 108 1,141 784 11,307 9,333 70 22 Puducherry 235 125 307 177 917 504 12,764 6,417 370 23 Daman and Diu 79 358 71 207 255 766 2,876 9,402 10 24 Dadra and Nagar 56 352 39 362 215 1,204 6,356 14,117 32 25 Lakshadweep 33 189 48 69 140 268 2,424 3,756 1 26 Pradesh 29	16	Chandigarh UT	826	615	945	458	3,436	2,732	90,511	30,753	1,841	679
19 Ladakh 673 248 631 382 2,590 1,483 24,241 15,143 107 20 Goa 483 417 644 1,232 2,081 2,864 10,116 14,021 865 21 Andaman 340 300 273 108 1,141 784 11,307 9,333 70 22 Puducherry 235 125 307 177 917 504 12,764 6,417 370 23 Daman and Diu 79 358 71 207 255 766 2,876 9,402 10 24 Dadra and Nagar 56 352 39 362 215 1,204 6,356 14,117 32 25 Lakshadweep 33 189 48 69 140 268 2,424 3,756 1 26 Arunachal 29 508 37 281 89 876 1,181 14,513 15 27 Manipur 20 296 17 333 67 1,422 2,285 33,217 2 28 Meghalaya 15 80 6 12 32 578 1,435 10,245 8 29 Sikkim 7 328 8 204 38 1,184 626 7,499 0 30 Mizoram 7 67 3 26 15 148 339 3,478 8 31 Nagaland 2 0 0 0 0 11 12 478 2,896 1 Sub Total 1,55,980 1,28,559 1,49,937 1,77,819 5,94,163 6,29,382 85,70,041 80,08,724 1,96,416 2,20,0	17	Tripura	758	479	742	476	2,961	1,926	39,328	31,428	1,906	692
20 Goa 483 417 644 1,232 2,081 2,864 10,116 14,021 865 6 21 Andaman 340 300 273 108 1,141 784 11,307 9,333 70 22 Puducherry 235 125 307 177 917 504 12,764 6,417 370 27 23 Daman and Diu 79 358 71 207 255 766 2,876 9,402 10 24 Dadra and Nagar 56 352 39 362 215 1,204 6,356 14,117 32 25 Lakshadweep 33 189 48 69 140 268 2,424 3,756 1 26 Arunachal 29 508 37 281 89 876 1,181 14,513 15 27 Manipur 20 296 17 333 67 1,422 2,285 33,217 2 28 Meghalaya 15 <	18	Assam	722	1,723	548	2,048	2,383	7,444	48,217	2,05,232	2,560	6,829
21 Andaman 340 300 273 108 1,141 784 11,307 9,333 70 22 Puducherry 235 125 307 177 917 504 12,764 6,417 370 23 Daman and Diu 79 358 71 207 255 766 2,876 9,402 10 24 Dadra and Nagar Haveli 56 352 39 362 215 1,204 6,356 14,117 32 25 Lakshadweep 33 189 48 69 140 268 2,424 3,756 1 26 Arunachal Pradesh 29 508 37 281 89 876 1,181 14,513 15 27 Manipur 20 296 17 333 67 1,422 2,285 33,217 2 28 Meghalaya 15 80 6 12 32 578 1,435 10,245 8 29 Sikkim 7 328 8 204 38 1,184 626 7,499 0 30 Mizoram	19	Ladakh	673	248	631	382	2,590	1,483	24,241	15,143	107	27
22 Puducherry 235 125 307 177 917 504 12,764 6,417 370 23 Daman and Diu 79 358 71 207 255 766 2,876 9,402 10 24 Dadra and Nagar Haveli 56 352 39 362 215 1,204 6,356 14,117 32 25 Lakshadweep 33 189 48 69 140 268 2,424 3,756 1 26 Arunachal Pradesh 29 508 37 281 89 876 1,181 14,513 15 27 Manipur 20 296 17 333 67 1,422 2,285 33,217 2 28 Meghalaya 15 80 6 12 32 578 1,435 10,245 8 29 Sikkim 7 328 8 204 38 1,184 626 7,499 0 30 Mizoram 7 67 3 26 </td <td>20</td> <td>Goa</td> <td>483</td> <td>417</td> <td>644</td> <td>1,232</td> <td>2,081</td> <td>2,864</td> <td>10,116</td> <td>14,021</td> <td>865</td> <td>603</td>	20	Goa	483	417	644	1,232	2,081	2,864	10,116	14,021	865	603
23 Daman and Diu 79 358 71 207 255 766 2,876 9,402 10 24 Dadra and Nagar Haveli 56 352 39 362 215 1,204 6,356 14,117 32 25 Lakshadweep 33 189 48 69 140 268 2,424 3,756 1 26 Arunachal Pradesh 29 508 37 281 89 876 1,181 14,513 15 27 Manipur 20 296 17 333 67 1,422 2,285 33,217 2 28 Meghalaya 15 80 6 12 32 578 1,435 10,245 8 29 Sikkim 7 328 8 204 38 1,184 626 7,499 0 30 Mizoram 7 67 3 26 15 148 339 3,478 8 31 Nagaland 2 0 0 0 11 12 478 2,896 1 Sub Total 1,55,980 1	21	Andaman	340	300	273	108	1,141	784	11,307	9,333	70	31
24 Haveli 56 352 39 362 215 1,204 6,356 14,117 32 25 Lakshadweep 33 189 48 69 140 268 2,424 3,756 1 26 Arunachal Pradesh 29 508 37 281 89 876 1,181 14,513 15 27 Manipur 20 296 17 333 67 1,422 2,285 33,217 2 28 Meghalaya 15 80 6 12 32 578 1,435 10,245 8 29 Sikkim 7 328 8 204 38 1,184 626 7,499 0 30 Mizoram 7 67 3 26 15 148 339 3,478 8 31 Nagaland 2 0 0 0 11 12 478 2,896 1 Sub Total 1,55,980 1,28,559 1,49,937 1,77,819 5,94,163 6,29,382 85,70,041 80,08,724 1,96,416 2,20,40	22	Puducherry	235	125	307	177	917	504	12,764	6,417	370	275
25 Lakshadweep 33 189 48 69 140 268 2,424 3,756 1 26 Arunachal Pradesh 29 508 37 281 89 876 1,181 14,513 15 27 Manipur 20 296 17 333 67 1,422 2,285 33,217 2 28 Meghalaya 15 80 6 12 32 578 1,435 10,245 8 29 Sikkim 7 328 8 204 38 1,184 626 7,499 0 30 Mizoram 7 67 3 26 15 148 339 3,478 8 31 Nagaland 2 0 0 0 11 12 478 2,896 1 Sub Total 1,55,980 1,28,559 1,49,937 1,77,819 5,94,163 6,29,382 85,70,041 80,08,724 1,96,416 2,20,4			79	358	71	207	255	766	2,876	9,402	10	16
26 Arunachal Pradesh 29 508 37 281 89 876 1,181 14,513 15 27 Manipur 20 296 17 333 67 1,422 2,285 33,217 2 28 Meghalaya 15 80 6 12 32 578 1,435 10,245 8 29 Sikkim 7 328 8 204 38 1,184 626 7,499 0 30 Mizoram 7 67 3 26 15 148 339 3,478 8 31 Nagaland 2 0 0 0 11 12 478 2,896 1 Sub Total 1,55,980 1,28,559 1,49,937 1,77,819 5,94,163 6,29,382 85,70,041 80,08,724 1,96,416 2,20,4	24	Dadra and Nagar Haveli	56	352	39	362	215	1,204	6,356	14,117	32	129
27 Manipur 20 296 17 333 67 1,422 2,285 33,217 2 28 Meghalaya 15 80 6 12 32 578 1,435 10,245 8 29 Sikkim 7 328 8 204 38 1,184 626 7,499 0 30 Mizoram 7 67 3 26 15 148 339 3,478 8 31 Nagaland 2 0 0 0 11 12 478 2,896 1 Sub Total 1,55,980 1,28,559 1,49,937 1,77,819 5,94,163 6,29,382 85,70,041 80,08,724 1,96,416 2,20,4			33	189	48	69	140	268	2,424	3,756	1	0
28 Meghalaya 15 80 6 12 32 578 1,435 10,245 8 29 Sikkim 7 328 8 204 38 1,184 626 7,499 0 30 Mizoram 7 67 3 26 15 148 339 3,478 8 31 Nagaland 2 0 0 0 11 12 478 2,896 1 Sub Total 1,55,980 1,28,559 1,49,937 1,77,819 5,94,163 6,29,382 85,70,041 80,08,724 1,96,416 2,20,4	26	Arunachal Pradesh	29	508	37	281	89	876	1,181	14,513	15	29
29 Sikkim 7 328 8 204 38 1,184 626 7,499 0 30 Mizoram 7 67 3 26 15 148 339 3,478 8 31 Nagaland 2 0 0 0 11 12 478 2,896 1 Sub Total 1,55,980 1,28,559 1,49,937 1,77,819 5,94,163 6,29,382 85,70,041 80,08,724 1,96,416 2,20,4	27	Manipur	20	296	17	333	67	1,422	2,285	33,217	2	19
30 Mizoram 7 67 3 26 15 148 339 3,478 8 31 Nagaland 2 0 0 0 11 12 478 2,896 1 Sub Total 1,55,980 1,28,559 1,49,937 1,77,819 5,94,163 6,29,382 85,70,041 80,08,724 1,96,416 2,20,		0 7	15	80	6	12	32	578	1,435	10,245	8	51
31 Nagaland 2 0 0 0 11 12 478 2,896 1 Sub Total 1,55,980 1,28,559 1,49,937 1,77,819 5,94,163 6,29,382 85,70,041 80,08,724 1,96,416 2,20,0										· ·		0
Sub Total 1,55,980 1,28,559 1,49,937 1,77,819 5,94,163 6,29,382 85,70,041 80,08,724 1,96,416 2,20,	_										8	101
	31										1 96 416	2,20,080
GRAND TOTAL 1/4/26/1 91/829 1/1/620 2/99/120 6/70/521 9/54/948 1/09/12/510 62/23/679 2/21/9941 4/39		RAND TOTAL	1,74,267		1,71,620		6,70,752			1,62,23,679		4,39,124