



GPPP Newsletter

October 2023



#Tenders 115 Lakhs #Value ₹169 Lakh Cr. #Department Users 5.11 Lakhs #Bidders/ Contractors 6 Lakhs

In October 2023

Cumulative Since Inception

Since Inception

Central Public Procurement Portal (CPPP)

CPPP of Government of India is operational since 2012. It hosts the Government eProcurement System (GePNIC[®]) developed by National Informatics Centre in close coordination with Department of Expenditure, Ministry of Finance. CPPP provides a single point access to all the tendering information on various procurements made across the country.

It Facilitates :

ePublishing : Publishing of tender enquiries, corrigendum & award of contract details.

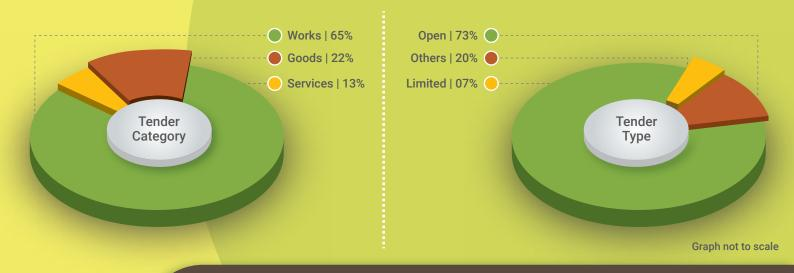
eProcurement : Facilitated through - GePNIC[®] implemented in around 750+ Central Government Ministries /
 Departments and Public Sector Units, it is also being rolled out across India in 31 State
 Government/ Union Territories.

XML:

Facilitates publishing of tender comprehensive information of other eProcurement System.

National Informatics Centre, A-Block, CGO Complex, Lodhi Road, Delhi - 110 003 cppp-nic@nic.in Procurement Policy Division, Department of Expenditure, Ministry of Finance, North Block, New Delhi cppp-doe@nic.in Centralized 24 X 7 Telephonic Help Desk & eMail Support 0120-4001002 | 0120-4001005 | 0120-6277787 support-eproc@nic.in

Percentage share of Tender Category / Tender Type for GePNIC[©] (Value of Tenders)



Top five Central Government eProcurement/ ePublishing/XML Entities for this Month for CPPP (# Tenders)

eProcurement	ePublish	XML
Military Engineering Services 3,392	IRCTC Ltd. 161	Ministry of Railways 26,832
NTPC Ltd. 888	MPPGCL 150	OPWD 2,584
Municipal Corporation of Delhi 875	SRO 130	BPCL 439
IHQ of MoD (Army)- (OSCC) 838	Department of Heavy Industry 116	HAL 207
BSNL 636	Western Coalfields Ltd. 107	SBI 160
Services 3,392 NTPC Ltd. 888 Municipal Corporation of Delhi 875 IHQ of MoD (Army)- (OSCC) 838	MPPGCL 150 ISRO 130 Department of Heavy Industry 116	 CPWD 2,584 BPCL 439 HAL 207

Monthly Statistics and Support/Assistance (https://eprocure.gov.in)

# SMS Alert	28,07,989
# Mails Alert	35,82,050
# Tender	18,443
Value of Tenders	₹1,82,590 Cr.
Award of Contract (AoC)	60,094
# Online Payments	3,03,872
Value of Online Payment	₹2,278.65 Cr.
# Visitors this month	2,15,814

Daily Web Learning (eprocure.gov.in)	Mon – Fri (2.30- 4.30 PM) http://webcon.nic.in/				
Centralized 24 X 7 Telephonic Help Desk & eMail Support	0120-4001002 0120-4001005 0120-6277787 support-eproc@nic.in				
# Calls attended by helpdesk	37,432				
# Mails handled by helpdesk	5,702				
# Tender Cum Auction	620				
# Web Learning Participants	77				

National Small Industries Corporation - **Ministry** of Micro, Small & Medium Enterprises

National Bank for Agriculture and Rural Development (NABARD) -Ministry of Finance

Organisations Onboarded

General Services Organisation (GSO) - Department of Atomic Energy

Gujarat International Finance Tec-City Company Limited -Government of Gujarat

Glimpse of Major Workshops during this month



Three day training on eProcurement for the officials of Directorate of Horticulture of HP on 7th, 9th and 10th of October 2023 at State Agricultural Management and Extension Training Institute (SAMETI), Mashobra Shimla. Around 100 officials attended the training.

One day training on eProcurement for Power Department,Govt.of Sikkim, Gangtok, Sikkim on 13th October 2023.

Three day training on Tender Cum Auction & Auction from October 25th to October 27th, 2023 for Departments of Agriculture, Health Services, and Sports & Youth Affairs in Kavaratti at Lakshadweep.

One day training on eProcurement for University of Jammu on 10th October 2023 at Jammu. 11 officials attended the training.

> One day training on eProcurement for Northern Zonal Accountancy Training Institute on 11th October 2023 at NZATI, Jammu. Around 40 officials attended the training.

One day training on eProcurement for Brihanmumbai Municipal Corporation, Maharashtra on 3rd October 2023. 10 department officers attended the training.

> One day training on Tender Cum Auction and eAuction for Pune Mahanagar Parivahan Mahamandal on 12th October 2023. 10 department officers attended the training.









Half day training on ePublishing for the officials of Ministry of External Affairs at MEA on 26th October 2023.

One full day online training on eProcurement for officials of different central organisation on 27th October 2023.Around 50 officials attended the training online.



Delivered a talk on Public Procurement on Vigilance Awareness week 2023 at National Informatics Centre on 31st October 2023.

Basic/Advanced" organised by DoE, Min of Finance at Arun Jaitley National Institute of Financial Management, Faridabad, Three trainings were conducted during the month October 2023. Around 175 officials attended the training.

eAuction India - Coal Auction

The eProcurement team of NIC adds another feather in its suite of electronic tendering tools with the launch of a robust, transparent and secure platform for conducting Coal eAuction of Coal India Ltd. (CIL) and its subsidiaries. This is a bespoke requirement of CIL which was closely guided by Central Mine Planning & Design Institute Limited (CMPDI), Ranchi.

Sh. Amrit Lal Meena, IAS, Secretary, Ministry of Coal, Govt. of India launched the Coal eAuction portal on 3rd October 2023 at Ranchi. The event witnessed by Shri. P.M. Prasad, CMD (Coal India Limited), Shri. Manoj Kumar, CMD (CMPDIL) and NIC officers.



Coal Auction Portal URL - https://coaleauction.co.in -

PM Mementos eAuction

The mementos gifted to Hon'ble PM Shri Narendra Modi in various programmes and events across India are being auctioned through https://pmmementos.gov.in from 2nd October 2023. Total no. of items available for auctions is

912 including 10 highlighted items.





Narendra Modi 🤣 @narendramodi



Starting today, an exhibition at the <u>@ngma_delhi</u> will display a wide range of gifts and mementoes given to me over the recent past.

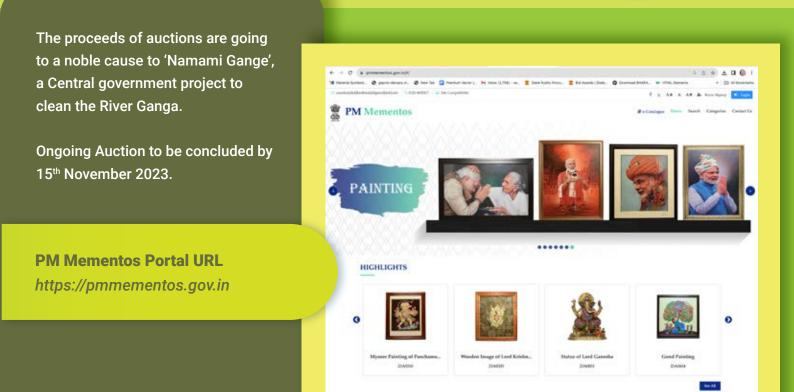
Presented to me during various programmes and events across India, they are a testament to the rich culture, tradition and artistic heritage of India.

Like always, these items will be auctioned and the proceeds will support the Namami Gange initiative.

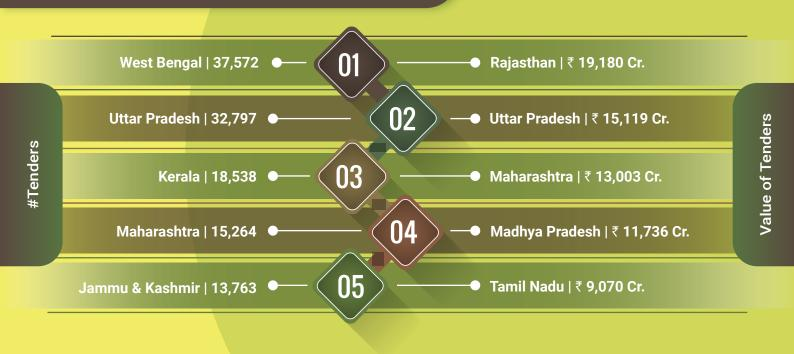
Here is your chance to own them! Do visit the NGMA to know more. Sharing the website link for those who can't visit personally.

pmmementos.gov.in

These auctions are being conducted smoothly for the Fifth consecutive year using eAuction India platform developed by NIC. The platform has the composite feature of image as well as video display of various items. It also has sections for highlighted items, Be the first to Bid, Most Participated etc.



Top 5 States/UTs for this month



	NIC eProcurement (GePNIC [©]) Tender Statistics for the Month of October - 2023											
	State/Organization		Current Financial Year - 2023-24						Cumulative Tenders		Bid Awards	
SI. No		During the Month (October 2023)		Previous Month (September 2023)		Up to the month 2023- 24		since inception		2023-24 Up to the Month		
		No.	Value (Rs. in crores)	No.	Value (Rs. in crores)	No.	Value (Rs. in crores)	No.	Value (Rs. in crores)	No.	Contract Value (Rs. in crores)	
Α	Central Public Procurement Portal											
1	Defence Establishments	5,038	3,524	4,955	4,852	40,581	32,183	2,92,954	2,00,381	17,628	46,708	
2	Central Govt Organisation	4,431	25,705	4,572	69,927	30,102	2,33,905	11,07,711	41,56,320	3,740	1,73,155	
3	Central CPSEs	3,442	32,874	3,231	24,495	22,512	2,04,168	1,72,973	21,64,858	4,828	70,295	
4	Pradhan Mantri Gram Sadak Yojana	783	2,830	709	3,426	6,408	25,390	1,95,737	5,59,465	1,244	8,090	
	SUB TOTAL	13,694	64,934	13,467	1,02,700	99,603	4,95,646	17,69,375	70,81,024	27,440	2,98,248	
B	Major Central Pu	blic Sector [Enterprises	& Defence	PSUs							
1	Coal India Limited	2,408	2,442	2,555	3,521	15,676	26,031	3,09,569	6,03,365	13,864	29,485	
2	NTPC	933	61	930	1,057	5,852	7,578	80,783	3,18,291	643	2,185	
3	Indian Oil Corp Ltd	873	3,603	985	2,765	7,331	42,667	1,74,018	4,22,440	3,131	22,685	
4	Bharat Heavy Electricals	835	469	957	409	6,148	5,157	29,659	23,956	203	170	
5	Defence PSUs #	128	410	151	53	1,074	2,970	29,061	19,740	134	244	
6	Chennai Petroleum Corp Ltd	29	165	48	1	265	181	9,364	803	17	343	
	SUB TOTAL	5,206	7,151	5,626	7,806	36,346	84,584	6,32,454	13,88,595	17,992	55,112	
	# Comprises of Goa Shipyard Ltd, Hindustan Shipyard Ltd, Mishra Dhatu Nigam Ltd, Mazagon Dock Ltd, Bharat Electronics Ltd, Garden Reach Ship Builders and Engineers Ltd.											

	NIC eProcurement (GePNIC [®]) Tender Statistics for the Month of October - 2023										
	State/Organization	Current Financial Year - 2023-24						Cumulative Tenders Bid Awards			
SI. No		During the Month (October 2023)		Previous Month (September 2023)		Up to the month 2023- 24		since inception		2023-24 Up to the Month	
		No.	Value (Rs. in crores)	No.	Value (Rs. in crores)	No.	Value (Rs. in crores)	No.	Value (Rs. in crores)	No.	Contract Value (Rs. in crores)
C) \$	States & Union Ter	ritories									
- 1	West Bengal	37,572	7,384	50,591	5,977	2,22,244	68,335	11,98,010	5,91,745	89,855	84,018
2	Uttar Pradesh	32,797	15,119	19,990	15,293	1,29,538	1,34,021	13,94,675	15,53,402	24,650	13,659
3	Kerala	18,538	4,601	16,892	6,743	80,951	47,806	8,72,824	3,79,073	42,624	24,457
4	Maharashtra	15,264	13,003	14,494	17,173	1,13,973	1,28,387	15,93,188	11,71,022	53,859	90,368
5	Jammu & Kashmir	13,763	1,823	16,708	1,790	1,27,419	16,441	6,66,104	2,21,658	300	140
6	Tamil Nadu	10,435	9,070	10,473	11,035	98,889	1,09,415	4,33,812	4,39,230	14,070	25,726
7	Haryana	8,747	4,857	9,277	4,921	55,998	37,676	3,87,610	2,87,239	25,955	15,200
8	Odisha	4,643	6,828	8,058	15,409	35,851	74,074	4,47,040	4,68,167	11,077	12,109
9	Rajasthan	4,494	19,180	19,426	22,759	85,895	1,85,837	6,45,680	11,78,586	2,288	11,491
10	Madhya Pradesh	4,254	11,736	11,272	16,798	58,906	1,15,855	3,51,482	7,46,476	35,723	64,195
11	Punjab	3,201	2,534	3,074	1,817	20,689	21,505	2,20,932	1,61,326	9,721	8,502
12	NCT of Delhi	1,885	990	2,017	671	13,355	8,079	3,16,133	1,69,243	388	163
13	Himachal Pradesh	1,691	995	1,806	979	11,688	13,077	1,13,337	91,730	4,583	2,822
14	Assam	1,387	4,865	568	2,367	5,135	18,203	50,969	2,15,991	3,771	9,790
15	Uttarakhand	1,052	2,592	1,542	1,955	8,672	16,146	73,994	1,40,348	7,171	7,927
16	Ladakh	954	598	1,013	621	5,494	3,376	27,145	17,036	139	32
17	Tripura	929	703	1,151	585	6,019	3,828	42,386	33,330	3,453	1,383
18	Jharkhand	841	1,462	1,225	4,533	10,540	28,602	97,552	3,98,095	208	4,507
19	Chandigarh UT	775	341	565	168	5,565	3,656	92,640	31,677	3,034	884
20	Goa	509	257	534	501	3,881	4,334	11,916	15,490	1,964	3,290
21	Andaman	314	90	356	109	2,101	1,028	12,267	9,577	135	36
22	Puducherry	270	196	299	76	1,725	862	13,572	6,775	769	431
23	Daman and Diu	46	15	36	112	400	1,002	3,021	9,638	12	16
24	Dadra and Nagar Haveli	45	53	64	130	391	1,594	6,532	14,507	65	511
25	Lakshadweep	35	128	28	393	227	990	2,511	4,478	3	2
26	Arunachal Pradesh	34	640	35	175	185	2,222	1,277	15,858	18	33
27	Manipur	30	287	11	38	136	2,032	2,354	33,827	3	198
28	Nagaland	27	125	5	0	67	607	534	3,490	5	26
29	Mizoram	9	35	3	0	33	583	357	3,912	19	149
-	Sikkim	1	0	10	63	58	1,253	646	7,568	2	12
31	Meghalaya	1	0	0		35	578	1,438	10,245	14	
	Sub Total	1,64,543	1,10,506	1,91,523	1,33,192	11,06,060	10,51,399	90,81,938		3,35,878	
G	RAND TOTAL	1,83,443	1,82,590	2,10,616	2,43,698	12,42,009	16,31,628	1,14,83,767	1,69,00,359	3,81,310	7,35,502